Adverse Selection in Central Bank Lending – An Empirical Analysis of the Federal Reserve's Primary Credit Program

Mehdi Beyhaghi Jeffrey R. Gerlach

Federal Reserve Bank of Richmond

Bank Research Conference - FDIC, September 29, 2023

Disclaimer: The views expressed in this presentation are solely those of the authors. They do not necessarily reflect the views of the Federal Reserve Bank of Richmond or the Federal Reserve System.

1/19

◆□▶ ◆□▶ ◆ヨ▶ ◆ヨ▶ ヨヨ ののべ

An August 10, 2021 blog post by the Bank Policy Institute

quotes a bank treasurer who, at the beginning of his job,

"was told that if he borrowed from the Discount Window, there would be two phone calls: one to the CEO from the New York Federal Reserve president asking why the bank borrowed, and one to him from Human Resources instructing him to clear out his desk."

A February 25, 2020 article in WSJ

"banks—scarred from the public beating they took during the financial crisis—have all but abandoned the window in recent years to avoid even a whiff of a government bailout.

イロト イボト イヨト イヨト

ELE SQC

[Silicon Valley Bank] did not test its capacity to borrow at the discount window in 2022 and did not have appropriate collateral and operational arrangements in place to obtain liquidity... While contingent funding may not have been able to prevent the failure of the bank after the historic run on the bank, the lack of preparedness may have contributed to how quickly it failed.

-Federal Reserve Report on Silicon Valley Bank

◆□▶ ◆□▶ ◆ヨ▶ ◆ヨ▶ ヨヨ シスペ

• Despite views expressed in media and various theoretical models, our understanding of the actual discount window borrowing behavior by banks remains limited.

(日) (四) (日) (日) (日)

ELE SQA

- Despite views expressed in media and various theoretical models, our understanding of the actual discount window borrowing behavior by banks remains limited.
- We use a confidential loan-level data set encompassing all discount window loans since 2003.

(日) (四) (日) (日) (日)

ELE SQA

- Despite views expressed in media and various theoretical models, our understanding of the actual discount window borrowing behavior by banks remains limited.
- We use a confidential loan-level data set encompassing all discount window loans since 2003.
- Our 1st objective is to examine the understand the extent of discount window borrowing, trends in borrowing, borrower profiles, loan types.

< ロ > < 同 > < 三 > < 三 > < 三 > < 三 > < ○ < ○ </p>

- Despite views expressed in media and various theoretical models, our understanding of the actual discount window borrowing behavior by banks remains limited.
- We use a confidential loan-level data set encompassing all discount window loans since 2003.
- Our 1st objective is to examine the understand the extent of discount window borrowing, trends in borrowing, borrower profiles, loan types.
- As 2nd objective, we examine common views about discount window borrowing, particularly, the issue of discount window stigma.

◆□▶ ◆□▶ ◆ヨ▶ ◆ヨ▶ ヨヨ ののべ

• The Discount Window (DW) is an instrument of monetary policy that allows depository institutions (DIs) to borrow money from the central bank.

(日) (四) (日) (日) (日)

ELE SQA

- The Discount Window (DW) is an instrument of monetary policy that allows depository institutions (DIs) to borrow money from the central bank.
- DW loans are generally short-term and collateralized.

イロト イヨト イモト イモト

ELE SQC

- The Discount Window (DW) is an instrument of monetary policy that allows depository institutions (DIs) to borrow money from the central bank.
- DW loans are generally short-term and collateralized.
- Banks and other DIs are expected to use DW to meet temporary shortages of liquidity caused by internal or external disruptions.

イロト イヨト イヨト イヨト

ELE SQA

- The Discount Window (DW) is an instrument of monetary policy that allows depository institutions (DIs) to borrow money from the central bank.
- DW loans are generally short-term and collateralized.
- Banks and other DIs are expected to use DW to meet temporary shortages of liquidity caused by internal or external disruptions.
- Since 2003, the primary credit program is the main type of DW lending program.

- The Discount Window (DW) is an instrument of monetary policy that allows depository institutions (DIs) to borrow money from the central bank.
- DW loans are generally short-term and collateralized.
- Banks and other DIs are expected to use DW to meet temporary shortages of liquidity caused by internal or external disruptions.
- Since 2003, the primary credit program is the main type of DW lending program.
- The primary credit loans are easily accessible to generally sound institutions.

◆□▶ ◆□▶ ◆ヨ▶ ◆ヨ▶ ヨヨ ののべ

 Classic view on adverse selection: Lenders demand higher interest rates or decline lending to banks with private knowledge of their assets (Akerlof [1978]; Stiglitz and Weiss [1981]).

- Classic view on adverse selection: Lenders demand higher interest rates or decline lending to banks with private knowledge of their assets (Akerlof [1978]; Stiglitz and Weiss [1981]).
- Disruption in credit supply by strained banks, particularly when widespread, has detrimental consequences on the real economy (Bernanke [1983], Gan [2007], Almeida et al. [2009], Gilchrist and Zakrajšek [2011], Chodorow-Reich [2014]).

- Classic view on adverse selection: Lenders demand higher interest rates or decline lending to banks with private knowledge of their assets (Akerlof [1978]; Stiglitz and Weiss [1981]).
- Disruption in credit supply by strained banks, particularly when widespread, has detrimental consequences on the real economy (Bernanke [1983], Gan [2007], Almeida et al. [2009], Gilchrist and Zakrajšek [2011], Chodorow-Reich [2014]).
- In response, the government might want to intervene in the banking sector by offering debt or equity injection programs (Gorton and Huang [2004], Philippon and Schnabl [2013]; Farhi and Tirole [2012]).

◆□▶ ◆□▶ ◆ヨ▶ ◆ヨ▶ ヨヨ ののべ

- Classic view on adverse selection: Lenders demand higher interest rates or decline lending to banks with private knowledge of their assets (Akerlof [1978]; Stiglitz and Weiss [1981]).
- Disruption in credit supply by strained banks, particularly when widespread, has detrimental consequences on the real economy (Bernanke [1983], Gan [2007], Almeida et al. [2009], Gilchrist and Zakrajšek [2011], Chodorow-Reich [2014]).
- In response, the government might want to intervene in the banking sector by offering debt or equity injection programs (Gorton and Huang [2004], Philippon and Schnabl [2013]; Farhi and Tirole [2012]).
- **Recent literature**: The success of government intervention also depends on the extent of adverse selection problems, as participation might be viewed as signal of financial weakness by market (Philippon and Skreta [2012]; Ennis and Weinberg [2013]; Armantier and Holt [2020]).

- Classic view on adverse selection: Lenders demand higher interest rates or decline lending to banks with private knowledge of their assets (Akerlof [1978]; Stiglitz and Weiss [1981]).
- Disruption in credit supply by strained banks, particularly when widespread, has detrimental consequences on the real economy (Bernanke [1983], Gan [2007], Almeida et al. [2009], Gilchrist and Zakrajšek [2011], Chodorow-Reich [2014]).
- In response, the government might want to intervene in the banking sector by offering debt or equity injection programs (Gorton and Huang [2004], Philippon and Schnabl [2013]; Farhi and Tirole [2012]).
- **Recent literature**: The success of government intervention also depends on the extent of adverse selection problems, as participation might be viewed as signal of financial weakness by market (Philippon and Skreta [2012]; Ennis and Weinberg [2013]; Armantier and Holt [2020]).
- Consistent with this argument, the literature documents that there is a perceived stigma associated with borrowing from the discount window.

Presenter: Mehdi Beyhaghi (Richmond Fed)

Adverse Selection in Central Bank Lending

- Historical evidence as early as the 1920s.
 - Interest rate offered by the Fed remained below market rates from 1914 to 2003.

イロト イヨト イヨト イヨ

ELE NOR

- Historical evidence as early as the 1920s.
 - Interest rate offered by the Fed remained below market rates from 1914 to 2003.
 - Suspicions arose shortly after the introduction of the discount window that borrowing banks were utilizing discount window credit for speculation in stock market.

(日) (四) (日) (日) (日)

ELE SQC

- Historical evidence as early as the 1920s.
 - Interest rate offered by the Fed remained below market rates from 1914 to 2003.
 - Suspicions arose shortly after the introduction of the discount window that borrowing banks were utilizing discount window credit for speculation in stock market.
 - The Fed adopted a policy of "reluctance to borrow." Banks required to demonstrate they had exhausted private funding sources and had a genuine need for the funds.

イロト イボト イヨト イヨト

ELE SQA

- Historical evidence as early as the 1920s.
 - Interest rate offered by the Fed remained below market rates from 1914 to 2003.
 - Suspicions arose shortly after the introduction of the discount window that borrowing banks were utilizing discount window credit for speculation in stock market
 - The Fed adopted a policy of "reluctance to borrow." Banks required to demonstrate they had exhausted private funding sources and had a genuine need for the funds.
- Two factors contributed to Stigma according to the literature
 - The perception that borrowers were facing financial difficulty.
 - The identities of participants in some government programs revealed to the 2 public (1930s).
- See for example Gorton and Metrick [2013]; Armantier et al. [2015]; Anbil [2018]; Vossmeyer [2019]; Armantier and Holt [2020]

• In 2003, the Fed overhauled its DW regime with the goal of reducing "institutions' reluctance to use the window as a source of back-up, short-term liquidity."

ELE SQC

(日) (四) (日) (日) (日)

- In 2003, the Fed overhauled its DW regime with the goal of reducing "institutions' reluctance to use the window as a source of back-up, short-term liquidity."
- Under the new system, the discount rate was set above the target rate, eliminating banks' incentive for arbitrage.

• • • • • • • • • • •

ELE DOG

- In 2003, the Fed overhauled its DW regime with the goal of reducing "institutions' reluctance to use the window as a source of back-up, short-term liquidity."
- Under the new system, the discount rate was set above the target rate, eliminating banks' incentive for arbitrage.
- Banks must be generally in sound financial condition based on supervisory ratings.

イロト イボト イヨト イヨト

ELE SQA

- In 2003, the Fed overhauled its DW regime with the goal of reducing "institutions' reluctance to use the window as a source of back-up, short-term liquidity."
- Under the new system, the discount rate was set above the target rate, eliminating banks' incentive for arbitrage.
- Banks must be generally in sound financial condition based on supervisory ratings.
- The Fed adopted a "no question ask" policy with respect to DW borrowing.

- In 2003, the Fed overhauled its DW regime with the goal of reducing "institutions' reluctance to use the window as a source of back-up, short-term liquidity."
- Under the new system, the discount rate was set above the target rate, eliminating banks' incentive for arbitrage.
- Banks must be generally in sound financial condition based on supervisory ratings.
- The Fed adopted a "no question ask" policy with respect to DW borrowing.
- Moreover, the Fed's actions made it clear that the details on individual discount window loans would be kept confidential.

◆□▶ ◆□▶ ◆ヨ▶ ◆ヨ▶ ヨヨ ののべ

But the Stigma Continued Despite Reforms...

• Despite the 2003 reforms, banks reluctance to borrow from DW persisted.

イロト イヨト イヨト イ

ELE NOR

But the Stigma Continued Despite Reforms...

- Despite the 2003 reforms, banks reluctance to borrow from DW persisted.
- Bernanke [2009] argues that the stigma particularly hindered central bank's ability to support banks during 2008–2010 crisis. Banks were concerned that "... The perceived stigma of borrowing at the DW threatened to prevent the Federal Reserve from getting much-needed liquidity into the system."

A (1) N (2) N (2) N (2) N

ELE SQC

- To understand we need to look at whether and how the conditions of stigma are met:
- Stigma (avoiding borrowing for the fear of punishments by outsiders in the future) is based on three assumptions:

(日) (四) (日) (日) (日)

ELE SQA

- To understand we need to look at whether and how the conditions of stigma are met:
- Stigma (avoiding borrowing for the fear of punishments by outsiders in the future) is based on three assumptions:
 - Outsiders be able observe borrowing from the Fed.

(日) (四) (日) (日) (日)

ELE SQC

- To understand we need to look at whether and how the conditions of stigma are met:
- Stigma (avoiding borrowing for the fear of punishments by outsiders in the future) is based on three assumptions:
 - Outsiders be able observe borrowing from the Fed.
 - Outsiders should interpret borrowing as a negative signal about the financial condition of the borrower.

- To understand we need to look at whether and how the conditions of stigma are met:
- Stigma (avoiding borrowing for the fear of punishments by outsiders in the future) is based on three assumptions:
 - Outsiders be able observe borrowing from the Fed.
 - Outsiders should interpret borrowing as a negative signal about the financial condition of the borrower.
 - Outsiders take action that is detrimental to the borrower.

イロト イポト イヨト イヨト

ELE DOG

- To understand we need to look at whether and how the conditions of stigma are met:
- Stigma (avoiding borrowing for the fear of punishments by outsiders in the future) is based on three assumptions:
 - Outsiders be able observe borrowing from the Fed.
 - Outsiders should interpret borrowing as a negative signal about the financial condition of the borrower.
 - Outsiders take action that is detrimental to the borrower.
- Some commentators argue that information is systematically leaked to two groups of outsiders: capital market participants and bank supervisors.

◆□▶ ◆□▶ ◆ヨ▶ ◆ヨ▶ ヨヨ ののべ

- To understand we need to look at whether and how the conditions of stigma are met:
- Stigma (avoiding borrowing for the fear of punishments by outsiders in the future) is based on three assumptions:
 - Outsiders be able observe borrowing from the Fed.
 - Outsiders should interpret borrowing as a negative signal about the financial condition of the borrower.
 - Outsiders take action that is detrimental to the borrower.
- Some commentators argue that information is systematically leaked to two groups of outsiders: capital market participants and bank supervisors.
- We have collected data to examine these channels.

Key Findings

• Numerous banks borrowed from the discount window.

メロト メタト メヨト メヨト

Key Findings

• Numerous banks borrowed from the discount window.

• No evidence of systematic information leakage/reactions by stakeholders to discount window borrowing.

イロト イポト イヨト イヨト

ELE DOO

Key Findings

• Numerous banks borrowed from the discount window.

- No evidence of systematic information leakage/reactions by stakeholders to discount window borrowing.
- Despite these findings, we also find evidence that some banks abstained from borrowing due to stigma concerns.

(日) (同) (日) (日)

JOC ELE

Key Findings

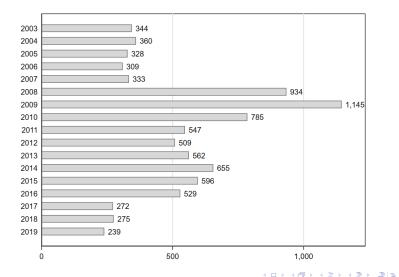
• Numerous banks borrowed from the discount window.

- No evidence of systematic information leakage/reactions by stakeholders to discount window borrowing.
- Despite these findings, we also find evidence that some banks abstained from borrowing due to stigma concerns.
- A plausible explanation for the persistence of stigma among some of these banks is the opacity surrounding the program (which is maintained for good reasons), which hinders banks' ability to verify that there are no adverse consequences associated with borrowing.

◆□▶ ◆□▶ ◆ヨ▶ ◆ヨ▶ ヨヨ ののべ

Number of Unique Borrowers (primary credit program)

- From 2003–2019, 2,958 unique institutions borrowed from PC.
- Note: we dropped loans less than \$10,000 (test loans).



• Source of information?

イロト イヨト イヨト

ELE DOG

14 / 19

- Source of information?
 - DW loans are short-term loans—typically overnight.
 - They do not normally show up on bank financial statements.
 - ▶ Fed does not reveal the identities of borrowers at the time they borrow.
 - Bank managers do not have incentive to reveal to market they borrowed, nor required by law to report borrowing to supervisors.

< ロ > < 同 > < 三 > < 三 >

ELE DOG

- Source of information?
 - DW loans are short-term loans—typically overnight.
 - They do not normally show up on bank financial statements.
 - ► Fed does not reveal the identities of borrowers at the time they borrow.
 - Bank managers do not have incentive to reveal to market they borrowed, nor required by law to report borrowing to supervisors.
- We examine if markets react to borrowing information using standard event study methodologies.

< ロ > < 同 > < 三 > < 三 >

JOC ELE

- Source of information?
 - DW loans are short-term loans—typically overnight.
 - They do not normally show up on bank financial statements.
 - ▶ Fed does not reveal the identities of borrowers at the time they borrow.
 - Bank managers do not have incentive to reveal to market they borrowed, nor required by law to report borrowing to supervisors.
- We examine if markets react to borrowing information using standard event study methodologies.
- We examine if Fed supervisors are more likely to downgrade banks because of borrowing.

イロト イポト イヨト イヨト

ELE DOG

- Source of information?
 - DW loans are short-term loans—typically overnight.
 - They do not normally show up on bank financial statements.
 - ▶ Fed does not reveal the identities of borrowers at the time they borrow.
 - Bank managers do not have incentive to reveal to market they borrowed, nor required by law to report borrowing to supervisors.
- We examine if markets react to borrowing information using standard event study methodologies.
- We examine if Fed supervisors are more likely to downgrade banks because of borrowing.
 - Fed plays a dual role: it manages the discount window, and it does bank supervision.
 - It is possible that the discount window function passes the information to the supervision function.

◆□▶ ◆□▶ ◆ヨ▶ ◆ヨ▶ ヨヨ ののべ

• We use standard event study methodology

EL OQO

A D > A B > A B > A

- We use standard event study methodology
- Event = DW borrowing day

ELE NOR

A D > A B > A B > A

- We use standard event study methodology
- Event = DW borrowing day
 - No evidence of a general negative abnormal stock return associated with discount window borrowing.

A (1) > A (2) > A

EL OQO

- We use standard event study methodology
- Event = DW borrowing day
 - No evidence of a general negative abnormal stock return associated with discount window borrowing.
 - In fact, borrowing is followed by significant stock price gains during the financial crisis.

A (B) < A (B) < A (B)</p>

ELE DOG

- We use standard event study methodology
- Event = DW borrowing day
 - No evidence of a general negative abnormal stock return associated with discount window borrowing.
 - In fact, borrowing is followed by significant stock price gains during the financial crisis.
 - Results robust to the choice of event period, estimation period, and market model.

イロト イヨト イモト イモト

JOC ELE

- We use standard event study methodology
- Event = DW borrowing day
 - No evidence of a general negative abnormal stock return associated with discount window borrowing.
 - In fact, borrowing is followed by significant stock price gains during the financial crisis.
 - Results robust to the choice of event period, estimation period, and market model.
- Event = Release of weekly aggregate lending statistics (H.4.1)

イロト イポト イラト イラト

ELE DOG

- We use standard event study methodology
- Event = DW borrowing day
 - No evidence of a general negative abnormal stock return associated with discount window borrowing.
 - In fact, borrowing is followed by significant stock price gains during the financial crisis.
 - Results robust to the choice of event period, estimation period, and market model.
- Event = Release of weekly aggregate lending statistics (H.4.1)
 - No evidence of the stock price of an average bank in a district with abnormal activity being affected by the release.

- We use standard event study methodology
- Event = DW borrowing day
 - No evidence of a general negative abnormal stock return associated with discount window borrowing.
 - In fact, borrowing is followed by significant stock price gains during the financial crisis.
 - Results robust to the choice of event period, estimation period, and market model.
- Event = Release of weekly aggregate lending statistics (H.4.1)
 - No evidence of the stock price of an average bank in a district with abnormal activity being affected by the release.
 - No evidence that results are different when we focus on the largest banks in such a district.

◆□▶ ◆□▶ ◆ヨ▶ ◆ヨ▶ ヨヨ ののべ

15 / 19

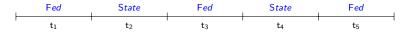
- We use standard event study methodology
- Event = DW borrowing day
 - No evidence of a general negative abnormal stock return associated with discount window borrowing.
 - In fact, borrowing is followed by significant stock price gains during the financial crisis.
 - Results robust to the choice of event period, estimation period, and market model
- Event = Release of weekly aggregate lending statistics (H.4.1)
 - No evidence of the stock price of an average bank in a district with abnormal activity being affected by the release.
 - No evidence that results are different when we focus on the largest banks in such a district.
 - No evidence that results are different when we focus on banks that are exceptionally large in such a district.

- Focus on safety soundness exams (typically once a year)
- We take advantage of the unique regulatory structure as it relates to state-chartered banks :
 - Regulator Heterogeneity: Fed, FDIC, State regulators.
 - An exogenous rotation policy in assigning regulators to banks.

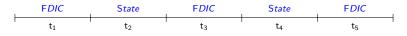
< ロ > < 同 > < 回 > < 回 >

JOC ELE

- Focus on safety soundness exams (typically once a year)
- We take advantage of the unique regulatory structure as it relates to state-chartered banks :
 - Regulator Heterogeneity: Fed, FDIC, State regulators.
 - An exogenous rotation policy in assigning regulators to banks.
- State Member Banks (SMBs):



• State Non-Member Banks (NMBs):



• Our strategy expands on Agarwal et al. [2014]: Among SMB/NMB regulators only the Fed has a DW function.

• No evidence that Fed supervisors are more likely to downgrade a bank following borrowing.

(日) (四) (日) (日) (日)

ELE DOG

- No evidence that Fed supervisors are more likely to downgrade a bank following borrowing.
- Results are not driven by FRBs with less organizational proximity between their discount window and supervision functions.

• • • • • • • • • • • • •

- No evidence that Fed supervisors are more likely to downgrade a bank following borrowing.
- Results are not driven by FRBs with less organizational proximity between their discount window and supervision functions.
- Results are not driven by frequent versus single borrowers.

- No evidence that Fed supervisors are more likely to downgrade a bank following borrowing.
- Results are not driven by FRBs with less organizational proximity between their discount window and supervision functions.
- Results are not driven by frequent versus single borrowers.
- A textual analysis of internal examination documents shows only 1% of borrowings are mentioned and not negatively.

イロト イヨト イヨト イヨト

ELE DOG

- No evidence that Fed supervisors are more likely to downgrade a bank following borrowing.
- Results are not driven by FRBs with less organizational proximity between their discount window and supervision functions.
- Results are not driven by frequent versus single borrowers.
- A textual analysis of internal examination documents shows only 1% of borrowings are mentioned and not negatively.
- In sum, discount window borrowing does significantly not add to examiner's private information.

◆□▶ ◆□▶ ◆ヨ▶ ◆ヨ▶ ヨヨ ののべ

< □ > < □ > < □ > < □ > < □ >

三日 のへの

• Evidence comes from an alternative program to Primary Credit Program that the Fed introduced during crisis: Term Auction Facility (TAF).

イロト イポト イヨト イヨト

SPC ELE

- Evidence comes from an alternative program to Primary Credit Program that the Fed introduced during crisis: Term Auction Facility (TAF).
- Unlike the Primary Credit program with pre-set rates, TAF was auction based.

(日) (四) (日) (日) (日)

JOC ELE

- Evidence comes from an alternative program to Primary Credit Program that the Fed introduced during crisis: Term Auction Facility (TAF).
- Unlike the Primary Credit program with pre-set rates, TAF was auction based.
- Borrowers eligible for TAF could secure the same credit amount, on the same date, and for the same duration from the discount window.

イロト イポト イヨト イヨト

ELE DOG

- Evidence comes from an alternative program to Primary Credit Program that the Fed introduced during crisis: Term Auction Facility (TAF).
- Unlike the Primary Credit program with pre-set rates, TAF was auction based.
- Borrowers eligible for TAF could secure the same credit amount, on the same date, and for the same duration from the discount window.
- We find 13 banks that never participated in the primary creidt program, instead paid higher rates to borrow from TAF.

◆□▶ ◆□▶ ◆ヨ▶ ◆ヨ▶ ヨヨ ののべ

- Evidence comes from an alternative program to Primary Credit Program that the Fed introduced during crisis: Term Auction Facility (TAF).
- Unlike the Primary Credit program with pre-set rates, TAF was auction based.
- Borrowers eligible for TAF could secure the same credit amount, on the same date, and for the same duration from the discount window.
- We find 13 banks that never participated in the primary creidt program, instead paid higher rates to borrow from TAF.
- We have the data. Banks do not. Maybe some banks avoid borrowing because they do not know what will happen.

◆□▶ ◆□▶ ◆ヨ▶ ◆ヨ▶ ヨヨ ののべ

Conclusion

- Discount window borrowing has been prevalent in all years with an average of 513 unique institutions borrowing each year.
- We show that the Fed has been successful keeping loan information confidential.
- Despite this some banks avoided borrowing and were willing to pay higher rates elsewhere.

(日) (四) (日) (日) (日)

JOC ELE

Conclusion

- Discount window borrowing has been prevalent in all years with an average of 513 unique institutions borrowing each year.
- We show that the Fed has been successful keeping loan information confidential.
- Despite this some banks avoided borrowing and were willing to pay higher rates elsewhere.
- Results suggest that a plausible explanation for reluctance to borrowing among some banks is that the opacity surrounding the program.

< ロ > < 同 > < 三 > < 三 > < 三 > < 三 > < ○ < ○ </p>

Conclusion

- Discount window borrowing has been prevalent in all years with an average of 513 unique institutions borrowing each year.
- We show that the Fed has been successful keeping loan information confidential.
- Despite this some banks avoided borrowing and were willing to pay higher rates elsewhere.
- Results suggest that a plausible explanation for reluctance to borrowing among some banks is that the opacity surrounding the program.
- Some might choose to abstain from borrowing simply because it is difficult for them to verify that there are not negative consequences for borrowers (data is highly confidential).
- Our study serves as an example of analysis that can address banks' concerns.

References

- Sumit Agarwal, David Lucca, Amit Seru, and Francesco Trebbi. Inconsistent regulators: Evidence from banking. The Quarterly Journal of Economics, 129 (2):889–938, 2014.
- George A Akerlof. The market for "lemons": Quality uncertainty and the market mechanism. In Uncertainty in economics, pages 235-251. Elsevier, 1978.
- Heitor Almeida, Murillo Campello, Bruno Laranjeira, and Scott Weisbenner. Corporate debt maturity and the real effects of the 2007 credit crisis. Technical report, National Bureau of Economic Research, 2009.
- Sriya Anbil. Managing stigma during a financial crisis. Journal of Financial Economics, 130(1):166-181, 2018.
- Olivier Armantier and Charles A Holt. Overcoming discount window stigma: An experimental investigation. The Review of Financial Studies, 33(12): 5630–5659, 2020.
- Olivier Armantier, Eric Ghysels, Asani Sarkar, and Jeffrey Shrader. Discount window stigma during the 2007–2008 financial crisis. Journal of Financial Economics, 118(2):317–335, 2015.
- Adam Ashcraft, Morten L Bech, and W Scott Frame. The federal home loan bank system: The lender of next-to-last resort? Journal of Money, Credit and Banking, 42(4):551-583, 2010.
- Ben Bernanke. The federal reserve's balance sheet. Federal Reserve Bank of Richmond 2009 Credit Markets Symposium, 2009.
- Ben S Bernanke. Non-monetary effects of the financial crisis in the propagation of the great depression. Technical report, National Bureau of Economic Research, 1983.
- Gabriel Chodorow-Reich. The employment effects of credit market disruptions: Firm-level evidence from the 2008–9 financial crisis. The Quarterly Journal of Economics, 129(1):1–59, 2014.
- Huberto M Ennis and John A Weinberg. Over-the-counter loans, adverse selection, and stigma in the interbank market. Review of Economic Dynamics, 16 (4):601–616, 2013.
- Emmanuel Farhi and Jean Tirole. Collective moral hazard, maturity mismatch, and systemic bailouts. American Economic Review, 102(1):60-93, 2012.
- Jie Gan. The real effects of asset market bubbles: Loan-and firm-level evidence of a lending channel. The Review of Financial Studies, 20(6):1941–1973, 2007.
- Simon Gilchrist and Egon Zakrajšek. Monetary policy and credit supply shocks. IMF Economic Review, 59(2):195-232, 2011.
- Stefan Gissler, Borghan Narajabad, and Daniel K Tarullo. Federal home loan banks and financial stability. Journal of Financial Regulation, 9(1):1–29, 2023. Gary Gorton and Lixin Huang. Liquidity, efficiency, and bank bailouts. American Economic Review, 94(3):455–483, 2004.
- Gary Gorton and Andrew Metrick. The federal reserve and panic prevention: The roles of financial regulation and lender of last resort. Journal of Economic Perspectives, 27(4):45–64, 2013.
- Thomas Philippon and Philipp Schnabl. Efficient recapitalization. The Journal of Finance, 68(1):1-42, 2013.
- Thomas Philippon and Vasiliki Skreta. Optimal interventions in markets with adverse selection. American Economic Review, 102(1):1-28, 2012.
- Joseph E Stiglitz and Andrew Weiss. Credit rationing in markets with imperfect information. The American economic review, 71(3):393-410, 1981.
- SVB Report. Review of the federal reserve's supervision and regulation of silicon valley bank. Board of Governors of the Federal Reserve System, 2023. URL https://www.federalreserve.gov/publications/files/svb-review-20230428.pdf.

Angela Vossmeyer. Analysis of stigma and bank credit provision. Journal of Money, Credit and Banking, 51(1):1637194, 2019. 🖕 and English and Construction of the cons

Appendix: CAMELS Ratings

CAMELS ratings are confidential ratings based on bank examiner judgements and are revealed by banking supervisors only to senior management at the DI. They provide a measure of each DIs' condition, comprise six components:

- Capital adequacy
- Asset quality
- Management
- Earnings
- Liquidity
- Sensitivity to market risk

The components are given one of the following ratings: 1 - strong, 2 - satisfactory, 3 - less than satisfactory, 4 - deficient, and 5 - critically deficient.

◆□▶ ◆□▶ ◆ヨ▶ ◆ヨ▶ ヨヨ ののべ

• A reason for the limited borrowing from the discount window is availability of a lower-cost alternative liquidity backstop, the FHLBs (e.g. Ashcraft et al. [2010]).

(日) (四) (日) (日) (日)

JOC ELE

- A reason for the limited borrowing from the discount window is availability of a lower-cost alternative liquidity backstop, the FHLBs (e.g. Ashcraft et al. [2010]).
- FHLBs cannot fulfill the lender of last resort role like the Federal Reserve (Gissler et al. [2023]), as was the case for SVB.

< ロ > < 同 > < 回 > < 回 >

ELE DOG

- A reason for the limited borrowing from the discount window is availability of a lower-cost alternative liquidity backstop, the FHLBs (e.g. Ashcraft et al. [2010]).
- FHLBs cannot fulfill the lender of last resort role like the Federal Reserve (Gissler et al. [2023]), as was the case for SVB.
- Moreover, if a bank chooses a cheaper contingency funding source, such as loans from the Federal Home Loan Banks (FHLBs), it does not necessarily indicate stigma. It is an efficient decision due to their lower interest rates.

- A reason for the limited borrowing from the discount window is availability of a lower-cost alternative liquidity backstop, the FHLBs (e.g. Ashcraft et al. [2010]).
- FHLBs cannot fulfill the lender of last resort role like the Federal Reserve (Gissler et al. [2023]), as was the case for SVB.
- Moreover, if a bank chooses a cheaper contingency funding source, such as loans from the Federal Home Loan Banks (FHLBs), it does not necessarily indicate stigma. It is an efficient decision due to their lower interest rates.
- Evidence of stigma arises when eligible banks actively avoid the discount window and secure funding from an alternative source at a higher rate.

◆□▶ ◆□▶ ◆ヨ▶ ◆ヨ▶ ヨヨ ののべ

- A reason for the limited borrowing from the discount window is availability of a lower-cost alternative liquidity backstop, the FHLBs (e.g. Ashcraft et al. [2010]).
- FHLBs cannot fulfill the lender of last resort role like the Federal Reserve (Gissler et al. [2023]), as was the case for SVB.
- Moreover, if a bank chooses a cheaper contingency funding source, such as loans from the Federal Home Loan Banks (FHLBs), it does not necessarily indicate stigma. It is an efficient decision due to their lower interest rates.
- Evidence of stigma arises when eligible banks actively avoid the discount window and secure funding from an alternative source at a higher rate.
- On its final day, SVB attempted to transfer collateral from the FHLB to the discount window but failed to borrow due to insufficient operational arrangement in place. See SVB Report [2023] page 60, first paragraph.

Back to the slide.

Term Auction Facility versus Primary Credit Program

- Auctions every 2 weeks between 12/17/2007, and 3/8/2010 (58 auctions).
- The allocated credit ranged from \$20 billion to \$150 billion.
- Rates were determined by the lowest accepted bid rate among the winning bidders.
- Minimum bid was \$10 million (later 5). Borrowing was limited to 10% of the total amount auctioned.

Dimension	Similar	PC has advantage	TAF has advantage
Eligibility to participate	Х		
Collateral eligibility	Х		
Collateral haircut	Х		
Timing		Х	
Minimum borrowing		Х	
Maximum borrowing		Х	
Loan term		Х	
Settlement		Х	
Prepayment		Х	

Return to direct evidence.

Basic Descriptive Statistics - Primary Credit Program

Table: Basic Descriptive Statistics - Primary Credit Program

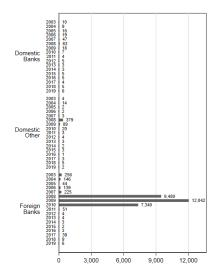
Characteristic	Value
Number of Unique Borrowers	2,958
Domestic Banks	2,336 (78.97%)
Domestic Non-Bank Depository Institutions	526 (17.78%)
Foreign Banking Organizations	92 (3.11%)
Number of Unique Loans	42,713
Median Size of a Loan	\$3.13 million
Median Loan Term	1 day
Median Loan Interest Rate	0.75%

Back to number of loans by type.

ELE DOG

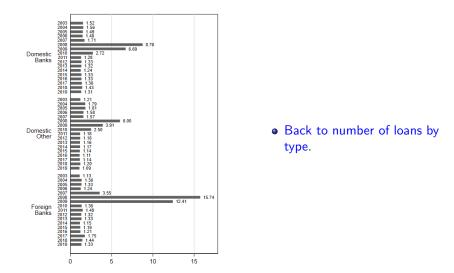
• • • • • • • • • • •

Mean Loan Size (\$million) by Borrower Type



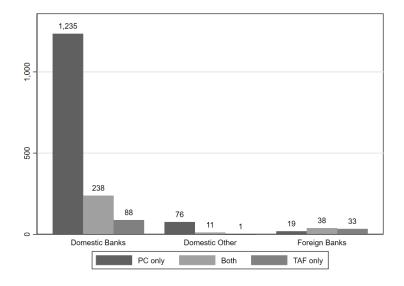
< □ > < □ > < □ > < □ > < □ >

Mean Loan Term (Number of Days) by Borrower Type

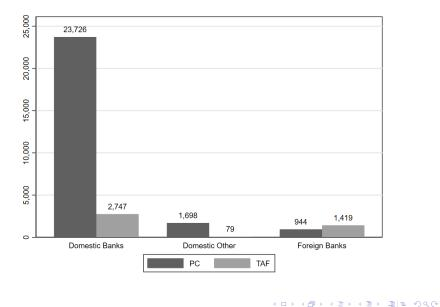


三日 のへの

TAF vs. PC, Number of Unique Borrowers



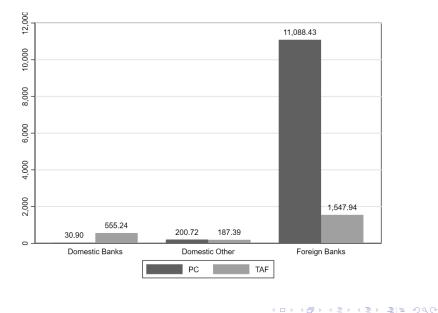
TAF vs. PC, Number of Loans



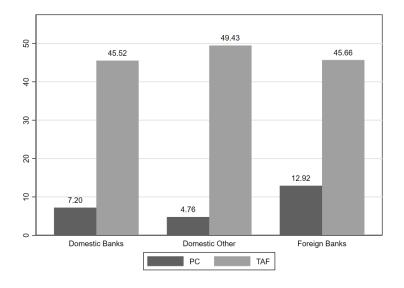
Presenter: Mehdi Beyhaghi (Richmond Fed)

September 2023

TAF vs. PC, Mean Loan Size (\$million)



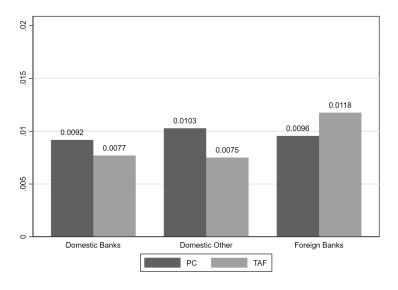
TAF vs. PC, Mean Loan Term (Number of Days)



September 2023

◆□▶ ◆□▶ ◆三▶ ◆三▶ 三回 のへで

TAF vs. PC, Mean Interest Rate By Borrower Type



Summary Statistics

Table: Summary Statistics of State-Chartered Banks

33,919 state-chartered bank-supervisory cycle observations during 2003-2019.

Binary variables	= 1	Percentage
State member bank (SMB)	3,473	10.24
State non-member bank (ŃMB)	30,446	89.76
FRB	1,829	5.39
FDIC	13,478	39.74
STATE	18,612	54.87
PC borrowing	1,939	5.72
Occasional use of PC	1,256	3.70
Frequent use of PC	683	2.01
Bank failure	144	0.42
CAMELS composite rating downgrade	4,359	12.85
Capital rating downgrade	3,743	11.04
Asset rating downgrade	6,099	17.98
Management rating downgrade	5,229	15.42
Earnings rating downgrade	5,045	14.87
Liquidity rating downgrade	3,863	11.39
Sensitivity rating downgrade	3,971	11.71
CAMELS composite rating upgrade	2,179	6.42

methodology

イロト イヨト イヨト

ELE DOO

FRB	0.144***	0.145***
PC borrowing	(0.023) 0.019	(0.024)
Occasional use of PC	(0.033)	-0.030
Frequent use of PC		$(0.029) \\ 0.110^*$
		(0.056)
$FRB \times PC$ borrowing	-0.034 (0.069)	
$FRB\timesOccasionaluseofPC$		0.039 (0.063)
$FRB \times Frequent$ use of PC		_0.157 [´]
FRB \times One department	-0.007	(0.103) -0.008
	(0.029) -0.023	(0.029)
FRB $ imes$ One department $ imes$ PC borrowing	_0.023 (0.074)	
$FRB \times One \; department \times Occasional \; use \; of \; PC$		-0.093 (0.082)
${\sf FRB}\times{\sf One}$ department $\times{\sf Frequent}$ use of PC		0.096
		(0.101)
Control for financials Bank.Quarter FE	YES YES	YES YES
Observations	22,103	22,103
Adj. R2	0.22	0.22

Heterogeneity in the Organizational Structure of 12 FRBs

Back

Sample Federal Reserve H.4.1 Statistical Release Table Back to Table

FEDERAL RESERVE statistical release



H4.1 Factors Affecting Reserve Balances of Depository Institutions and Condition Statement of Federal Reserve Banks

December 27, 2018

1. Factors Affecting Reserve Balances of Depository Institutions

Millions of dollars

Present

Reserve Bank credit, related items, and	/	Averages	of daily figure	s		Wednesday
reserve balances of depository institutions at	Week ended		Change from	n week e	ended	Dec 26, 2018
Federal Reserve Banks	Dec 26, 2018	Dec	19, 2018	De	c 27, 2017	Dec 20, 2010
Reserve Bank credit	4,043,982	-	4,123	-	373,734	4,036,348
Securities held outright ¹	3,886,608	-	7,855	-	344,510	3,880,249
U.S. Treasury securities	2,240,698	+	57	-	213,526	2,240,717
Bills ²	0		0		0	0
Notes and bonds, nominal ²	2,101,796		0	- 1	222,608	2,101,796
Notes and bonds, inflation-indexed ²	116,545		0	+	6,411	116,545
Inflation compensation ³	22,357	+	57	+	2,671	22,376
Federal agency debt securities ²	2,409		0	-	1,982	2,409
Mortgage-backed securities4	1,643,501	-	7,912	-	129,002	1,637,123
Unamortized premiums on securities held outright5	140,525	-	526	-	18,711	140,257
Unamortized discounts on securities held outright5	-13,459	+	32	+	673	-13,448
Repurchase agreements ⁶	0		0		0	0
Loans	102	+	28	+	40	77
Primary credit	38	+	< 29 <		8 = 8 = 1	> ヨニ の ¹² (で)
Secondary credit	0		0	- · ·	0	0
er: Mehdi Beyhaghi (Richmond Fed) Adverse Sele	ection in Central Bank	Lending		1	September 2023	15 / 21

Examples of discount window mentioned for contingency planning

Example 1	Liquid assets total and are comprised primarily of commercial paper and interest-bearing balances. In addition, contingent funding sources include secured borrowing availability of from the FHLB and . from the discount window along with unsecured correspondent lines totaling The liquidity position has continued to tighten over the past year as loan growth has outpaced deposit generation.
Example 2	The reliance on wholesale funding has decreased since the prior exam- ination as management grew deposits and nearly eliminated the use of brokered deposits. Management maintains strategic focus and invest- ing in resources to grow low cost, core deposits. Contingent sources of funding are acceptable, including in secured borrowing availability with the discount window and million with the FHLB. Additional secondary funding sources include availability in unsecured Federal funds facilities totaling

Back to Textual Analysis.

ELE NOR

Cases of actual discount window borrowing mentioned

The cost of funds has historically been above the peer median due to the highly competitive nature of most of Bank . . . deposit markets. In an effort to control the cost of funds, senior management has increased the use of borrowings and brokered deposits as funding sources. Of the . . . in asset growth, . . . was funded by an increase in borrowings from the FHLB of . . . and the Federal Reserve **discount window**, and an additional . . . was funded by an increase in brokered deposits. The remainder was funded largely by an increase in core deposits. . . These funding concentrations have developed inasmuch as the bank actively seeks the lowest funding costs available without unduly increasing interest rate risk exposure. . . The funding concentrations are not regarded as a matter of significant regulatory concern at this time.

Liquidity is less than satisfactory as the institution's weak financial condition has restricted its access to secondary and contingent sources of funds. All borrowings are on a secured basis. An appreciable percentage of the balance sheet is funded by . . . in FHLB advances with Case 2 an additional . . . in capacity. Borrowings from the Reserve Bank's **discount window** are limited to a secondary credit facility of about Remaining unpledged collateral of . . . is used to satisfy the Payment Systems Risk requirement that is in place for institutions in troubled financial condition.

◆□▶ ◆□▶ ◆ヨ▶ ◆ヨ▶ ヨヨ シスペ

Back to Textual Analysis.

Case 1

Maybe Discount Window borrowing does not have information value to start with?

• It does.

- Controlling for bank observables as well as bank and time fixed effects, we show that borrowers are more likely to default relative to peers. Results here.
- Also borrowers are more likely to be downgraded relative to peers. Results here.

Back to slide.

イロト イヨト イモト イモト

JOC ELE

PC Borrowing - ex post failure

	ex	post bank failur	e
	(1)	(2)	(3)
PC borrowing	0.006***	0.007***	0.006**
Tier1 capital ratio	(0.002)	(0.003)	(0.002) -0.020^{*}
Leverage ratio			(0.010) -0.032
Expense ratio			$(0.039) \\ -0.013^{**}$
ROA			(0.005) -0.533***
Delinguency rate			(0.169) -0.077
Nonperforming to loans			(0.061) 0.227***
Loan growth rate			(0.080) -0.015^{**}
Loan growth rate			(0.007)
Bank FE		YES	YES
Quarter FE Observations	244,915	YES 244,911	YES 238,429
Adj. R2	0.00	0.39	0.41

Table: Note: Primary Credit (PC) facility is the main form of DW lending

Back to slide

Presenter: Mehdi Beyhaghi (Richmond Fed)

Adverse Selection in Central Bank Lending

イロト イヨト イヨト 三日 のへの September 2023

10	

PC Borrowing - CAMELS ratings downgrades

	Comb	ined CAN	MELS	Capital	Asset	Managemen	t Earnings	Liquidity	Sensitivity
	(1)	(2)	(3)	(4)	(5)	(6)	(7)	(8)	(9)
PC borrowing	0.034*** (0.012)	0.037** (0.014)		0.035*** (0.012)	0.057*** (0.014)	0.025* (0.013)	0.026* (0.013)	0.027** (0.012)	0.013 (0.012)
Bank Control Bank FE Quarter FE Observations Adj. R2	244,915 0.00	YES YES 244,911 0.19	YES YES YES 238,429 0.21	YES YES YES 238,429 0.23	YES YES YES 238,429 0.23	YES YES YES 238,429 0.18	YES YES YES 238,429 0.21	YES YES YES 238,429 0.18	YES YES YES 238,429 0.16

Back to slide.

イロト イヨト イヨト

三日 のへの

Impact of Supervisor Identity on CAMELS Rating Revisions Following PC Borrowing

	CAMELS rating downgrade				CAMELS rating upgrade			
	SM	SMBs		NMBs		SMBs		1Bs
	(1)	(2)	(3)	(4)	(5)	(6)	(7)	(8)
FRB	0.137***	0.140***			-0.081***	-0.083***		
	(0.012)	(0.012)			(0.012)	(0.012)		
FDIC	· · /	` '	0.069***	0.069***	· · · ·	` '	-0.019***	-0.020***
			(0.010)	(0.010)			(0.006)	(0.006)
PC borrowing		0.019	. ,	0.036**		-0.045	. ,	-0.012
		(0.033)		(0.014)		(0.027)		(0.012)
FRB×PC borrowing		-0.047				0.040		
		(0.046)				(0.030)		
FDIC×PC borrowing				-0.002				0.013
				(0.017)				(0.014)
Bank Controls	YES	YES	YES	YES	YES	YES	YES	YES
Bank FE	YES	YES	YES	YES	YES	YES	YES	YES
Quarter FE	YES	YES	YES	YES	YES	YES	YES	YES
Observations	22,103	22,103	216,326	216,326	22,103	22,103	216,326	216,326
Adj. R2	0.22	0.22	0.22	0.23	0.15	0.15	0.14	0.14

・ロト・日本・エキ・ 山本 うくの

Impact of Supervisor Identity on CAMELS Rating Revisions Following PC Borrowing

	CAMELS rating downgrade				C	AMELS ra	iting upgrad	de
	SMBs		NN	NMBs		SMBs		1Bs
	(1)	(2)	(3)	(4)	(5)	(6)	(7)	(8)
FRB	0.137***	0.140***			-0.081***	-0.083***		
	(0.012)	(0.012)			(0.012)	(0.012)		
FDIC	()	()	0.069***	0.069***	()	· · ·	-0.019***	-0.020***
			(0.010)	(0.010)			(0.006)	(0.006)
PC borrowing		0.019	· · /	0.036* [*]		-0.045	· /	-0.012
		(0.033)		(0.014)		(0.027)		(0.012)
FRB×PC borrowing		-0.047		、 /		0.040		· · /
, in the second s		(0.046)				(0.030)		
FDIC×PC borrowing	5			-0.002				0.013
				(0.017)				(0.014)
Bank Controls	YES	YES	YES	YES	YES	YES	YES	YES
Bank FE	YES	YES	YES	YES	YES	YES	YES	YES
Quarter FE	YES	YES	YES	YES	YES	YES	YES	YES
Observations	22,103	22,103	216,326	216,326	22,103	22,103	216,326	216,326
Adj. R2	0.22	0.22	0.22	0.23	0.15	0.15	0.14	0.14

▲□▶▲圖▶▲圖▶▲圖▶ ▲国★ の⊙⊙