MSSB Train-the-Trainer Overview

Welcome to the Quarterly
Money Smart
for Small
Business
Town Hall



Quarter 4, 2016 Dec. 1, 2-3 PM EST.



Welcome!

- Opening Remarks by Community Affairs Management
- Presentation by:
 - Paola Diaz, MSSB National Point of Contact
 - John Olsen, Community Affairs Specialist Atlanta
 Region

Special Thanks to MSSB Alliance Members who participated in the first Train-the-Trainer Material Pilot on Nov. 2015 Pilot, their feedback helped us to complete the material presented today!



Ground Rules

- All participants are muted
- Ask questions via the chat function, questions via audio are not available
- Call 1-866-449-0701 if you experience any technical difficulties during this webinar



Presentation Materials

- MSSB Train-the-Trainer PowerPoint slide deck (projected via webinar platform)
- MSSB Train-the-Trainer Instructor Guide (participants should review during the presentation by looking at talking points based on the slide number being presented)
- Glossary Terms (part of MSSB TtT Instructor Guide)
- Success Tips (part of MSSB TtT Instructor Guide)



Parking Lot

 To help manage time, we may need to "park" some questions

 We will assess at the end to see if your questions were answered

If not, we can plan to follow up



Agenda

- Welcome
- Learning Objectives
- MSSB Curriculum Overview
- The Thirteen Modules
- A Deep Dive
- Getting Started with MSSB
- Success Tips



Icebreaker

What are the top [1-3] products/services offered by your organization/branch that entrepreneurs love?

or

What are the top [1-3] resources that your organization/branch has that organizations serving entrepreneurs love?



Learning Objectives

- Simply state
 - Introduce the MSSB Curriculum
 - What it is
 - Why it was created
 - Who can benefit
 - How they benefit
 - Getting started!



MSSB: What It Is

A business education tool

Collaboratively developed by the FDIC & SBA

13 modules

Covers a wide range of business topics



MSSB: Why It Was Created

To assist financial institutions and community organizations

To help entrepreneurs think

To have deep and sustainable impact

To spur economic activity



MSSB: Who Can Benefit

- Financial Institutions and Community Organizations
 - Small Business/Economic Development Organizations
 - Community Banks/Financial Institutions
 - Government Programs
 - Chambers of Commerce or Business Chambers/Trade Associations
 - Independent Small Business Consultants
- Aspiring and Existing Entrepreneurs
- Urban and Rural Communities



MSSB: <u>How</u> They Benefit

 Financial Institutions and Community Organizations

Aspiring and Existing Entrepreneurs

Urban and Rural Communities



MSSB: Curriculum Overview






MSSB: Curriculum Components

Instructor's Guide

Participant's Guide/Workbook

PowerPoint Slides





MSSB: Curriculum Modules

- Banking Services
- Credit Reporting
- Financial Management
- Insurance
- Organizational Types
- Record Keeping
- Risk Management
- Selling a Business and Succession Planning
- Tax Planning
- Time Management

- Is Small Business
 Ownership a Good Fit for You?
- Planning for a Healthy Business
- Managing Cash Flow



Banking Services



Understanding the Value for Small Businesses



Banking Services

- Entrepreneurs will
 - Gain a solid understanding of the banking products and services available to small business owners
 - Understand the importance of building effective long-term relationships with a banker or lender
 - Recognize the role of a personal credit score in the lending process



Credit Reporting



Demystified



Credit Reporting

- Entrepreneurs will
 - Understand the full scope of credit reporting and the impact of credit reports on the operation or growth of a small business
 - Discover strategies for building or improving business credit
 - Appreciate how personal credit scores impact the ability of a business to obtain credit



Financial Management



Appropriate Allocation of Resources



Financial Management

- Entrepreneurs will
 - Grasp the importance of sound financial management
 - Understand the basics of small business financial management including:
 - Startup financing
 - Financing for a growing business
 - Financing working capital
 - Financing fixed assets



Insurance



Planning for the Unexpected



Insurance

Entrepreneurs will

Recognize the importance of small business insurance

- Understand the full range of insurance products and services
 - Required coverage
 - Other coverage



Organizational Types



Advantages and Disadvantages of Business Structures



Organizational Types

- Entrepreneurs will
 - Know that the legal structure of a business determines how a company operates and is taxed
 - Distinguish the general characteristics, advantages and disadvantages of organizational types:
 - Sole proprietorship
 - Partnerships
 - Limited liability company
 - C-corporation
 - S-corporation



Record Keeping



Critical Managerial Tool



Record Keeping

- Entrepreneurs will
 - Comprehend the necessity for good record keeping
 - Learn about the practices and rules of record keeping for small businesses
 - Discover record keeping software tools.



Risk Management



Be Prepared for Negative Outcomes



Risk Management

- Entrepreneurs will
 - Understand the common risks associated with a small business
 - Identify the external and internal factors which can cause risks for a small business
 - Implement, monitor and evaluate a risk management plan for a small business



Selling a Business and Succession Planning



Exit Strategies



Selling a Business and Succession Planning

- Entrepreneurs will
 - Learn how to change the ownership of a business through selling, closing or transferring the business to successors
 - Know how to establish an exit strategy for retirement which includes a succession plan, transferring ownership of the business and paying taxes



Tax Planning



Understanding the Details



Tax Planning and Reporting

- Entrepreneurs will
 - Understand the range of state, local and federal tax reporting requirements of a small business and its owner
 - Be able to research general tax reporting requirements
 - Understand the importance of establishing a plan to pay taxes



Time Management



Steps on Effective Use of Time



Time Management

- Entrepreneurs will
 - Understand the importance of time management
 - Discover commonly used time management practices like
 - Pareto analysis
 - ABC method
 - Eisenhower method
 - POSEC method



Is Small Business Ownership a Good Fit for You?



Strength Assessments



Is Small Business Ownership a Good Fit for You?

Entrepreneurs will

- Discern between the myths and realities of small business ownership
- Start a self-assessment to determine their readiness to become a small business owner

Gain insight about their readiness to start a business



Planning for a Healthy Business



Startup Costs and Beyond



Planning for a Healthy Business

Entrepreneurs will

- Discover a 4-Step Business Planning process, via a case study, that will help them create a long-term healthy business
 - Back-of-Napkin Plan
 - Resource Plan
 - Business Plan
 - Action Plan



Managing Cash Flow



Practical Problem-Solving



Managing Cash Flow

Entrepreneurs will

- Learn how critically important cash flow management is for a small business
- Act as advisors to Bob and The Wired Cup
- Understand the need for expert assistance and advice



The Deep Dive

Managing Cash Flow





Pre-Test

- Locate the Pre- and Post-Test Form at the back of your Participant Guide.
- Complete the BEFORE Training column to assess your knowledge on this topic before participating in this class.



Agenda

- Welcome, Pre-Test, Agenda, and Learning Objectives
- Introductions
- Case Study: Bob and The Wired Cup
- The Opening Balance Sheet
- Three Views of Cash Flow
- What Can Bob Do?
- Summary, Post-Test, and Evaluation



Learning Objectives

- Describe the purpose of cash flow management in a start-up small business.
- Assess a cash flow cycle and make some cash flow projections.
- Describe how a cash flow statement can help assess and improve the financial health of a start-up.

Continued ...



Learning Objectives, cont.

- Identify some ways to manage cash flow in terms of managing costs and potential income.
- Identify ways to seek out expert technical assistance to improve cash flow management.

Introducing Bob and The Wired Cup

Bob's case begins on page 4 in your Participant Guide.

- The Wired Cup café has had a great start.
- Bob faces some cash flow issues and needs to juggle his priorities.
- The good news: Bob is thinking ahead and he has great advisors: you!



Introductions: Where are you on the cash flow continuum?

Beginner

Intermediate: I know some, still have questions

I'm an expert (and still have questions)

Cash Flow Continuum

Opening Balance Sheet for The Wired Cup

Page 5 in your Participant Guide

	Year 1 Opening Balance Sheet			
The Wired Cup				
Assets				
Current Assets:				Curre
Cash	\$	5,000		В
Accounts Receivable	\$	-		Acco
Pre-Opening Expenses				
Accounting	\$	250		Long To
Advertising	\$	500	_	
Bank Charges	\$	350		Tota
Cable/Internet Services	\$	200		
Insurance	\$	2,000		
Ingredients	\$	3,500		
Janitorial Supply	\$	75		
Lease	\$	1,350		
Legal Fees	\$	2,500		
Licenses/Fees/Permits	\$	1,500		
Payroll	\$	2,400		
Payroll Taxes	\$	360		
Telephone Services	\$	150		
Utilities	\$	365		
Total Current Assets	\$	15,500		
				Owr
Fixed Assets:				
Kitchen Equipment	\$	9,000		То
Lease Hold Improvements	\$	18,200	·-	
Office/Techn Equipment	\$	2,300	_	
Total Fixed Assets	\$	29,500		
Total Assets	\$	50,000	[Total Lia

Liabilitie	<u> </u>	
	3	
Current Liabilities:		
Bank Note	\$	3,371
Accounts Payable	\$	-
Long Term Liabilities:	\$	16,629
Total Liabilities	\$	20,000
Equity Owner's Capital	\$	30,000
Owner's Capital	-	
	\$ \$	30,000

Assumptions: Loan \$20,000 5 years 14.54%; Payroll 3 workers \$10/hr = \$30/hr * two 40 hr. weeks = \$2,400



A Few Notes About Debt

- It takes effort to obtain a small business loan.
- Your credit score will directly influence your ability to secure a loan.
- Talk with a bank's commercial loan officer before you need the loan.
- Other modules in this Money Smart series can help!





Three Views of Cash Flow

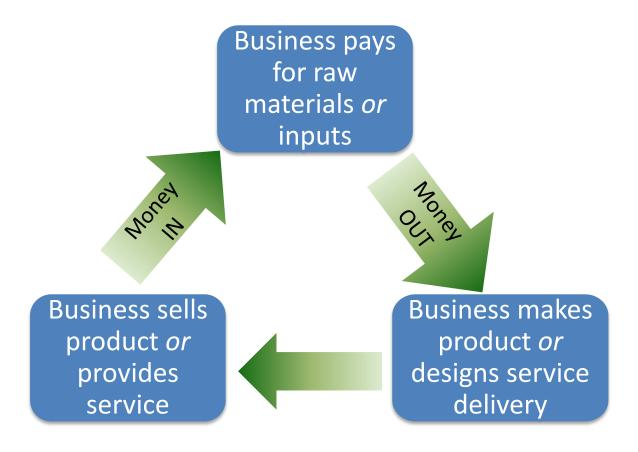
- Cash Conversion Cycle
- Cash Flow Diagram
- Cash Flow Statement







Cash Conversion Cycle

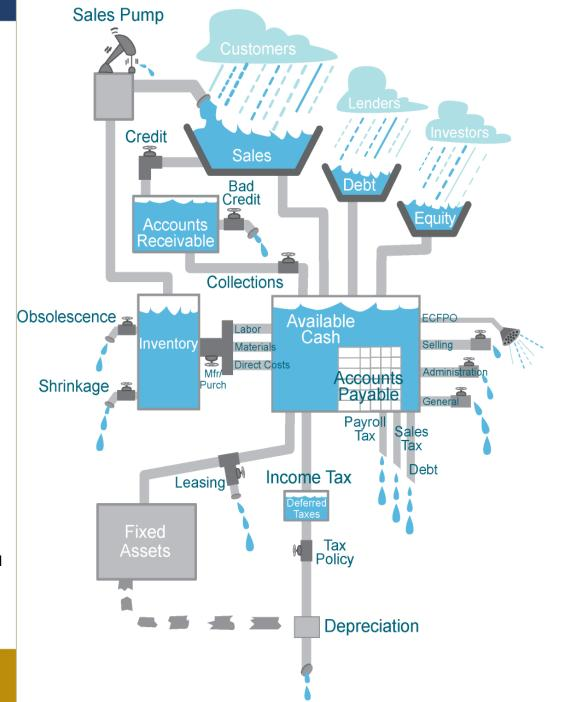




Cash Flow Diagram

Page 7 in your Participant Guide

This diagram has been adapted from a diagram designed by George M. Dawson and illustrated by Buck Dawson, 1995.





The Wired Cup Cash Flow Statement

Page 10 in your Participant Guide.

This statement tells a story:

 How much money Bob has to run his business.



- How much money is moving in and out of The Wired Cup.
- Where the money is coming from and where it is going.
- When that money is moving in and out of the business.



What Can Bob Do?

Group Discussion:

- How can Bob increase sales revenue at The Wired Cup?
- How could Bob negotiate a better deal with his vendors and suppliers?
- How can Bob plan for seasonal ups and downs?
- Is it wise for Bob to use a credit card to offset cash flow issues?
- What do YOU recommend?



Possible Ideas for Bob

Increase revenue

- Provide incentives for customers to pay in cash
- Start catering
- Sell gift cards
- Increase number of corporate accounts

Negotiate with vendors and suppliers

- Ask for better terms or payment plans
- Landlord: pay entire year's rent in 10 months not 12

Reduce costs during slow months

- Staff
- Store hours
- Reduce menu options



What NOT to Do

- Do not postpone paying estimated taxes
- Do not hide from loan officers they can provide invaluable advice
- Do not pay vendors late (they can cut off supply)
- Do not overestimate revenue
- Do not underestimate costs



Key Points to Remember

- Managing cash flow is a core competency of small business ownership.
- 2. An opening balance sheet tells a compelling story.
- 3. A cash flow statement continues the story. Use it to monitor projected and actual income and expenses.
- 4. Plan for seasonal fluctuations.
- 5. Try to maintain a rapid cash conversion cycle.
- 6. Manage your paperwork like a pro.
- 7. Ask an accountant for advice.



Toolkit of Resources

- Glossary of Cash Flow Terms
- Cash Flow Statement Template
- **Negotiating Better Terms**
- For More Information: technical assistance options – many of these are free!

See the Toolkit of Resources in your Participant Guide for more details.

End of The Deep Dive



Evaluation Best Practices

 Each module should be evaluated for two main reasons:

Evaluate the quality and impact of each module

Identify what is next



Evaluate for Quality and Impact

 The Participant Guide for each module includes an evaluation form on the last page.

The forms are easy to complete.

 Evaluation forms are effective tools for gauging immediate reactions to a class.



What's Next


- At the end of a class, conduct a debriefing conversation with the class. Ask, "What should happen next?"
- Scan the Parking Lot for questions that indicate a need for additional classes.
- Interview guest experts for their ideas. They can offer great advice based on the questions the participants ask of them.








Getting Started With MSSB





Selecting Modules



There is more than one way to customize a *Money*Smart Program





Selection Options

Sample 1

Week			
1	Is Small Business Ownership a Good Fit for You?		?
2	Planning for a Healthy Business		
3	Financial Management		
4	Managing Cash Flow		
5	Credit Reporting		ls
6	Banking Services	Day	F
7	Tax Planning	1	F
8	Time Management and Graduation	2	Ţ

Sample 2

5	Credit Reporting
6	Banking Services
7	Tax Planning
8	Time Management and Graduation

There are many other options. The order and sequence of modules is up to you.

	Is Small Business Ownership a Good Fit for You?
Day	Planning for a Healthy Business
1	Credit Reporting
	Focus Group: What should be next in this program?
2	TBD
	Focus Group
3	TBD
	Focus Group
4	TBD
	Graduation



Working with Experts

Experts can be:

 Small business owners with stories about successes, and how they learned from mistakes.

 Representatives from such fields as banking, credit, taxes and others.

Advisors such as accountants or insurance brokers.



Join the Money Smart Alliance

- Sign up to become an Alliance Member:
 - https://www.fdic.gov/consumers/consumer/mone ysmart/business.html
- To download any Money Smart curriculum and collateral material:
 - https://catalog.fdic.gov/
 - www.sba.gov/moneysmart



Home > Consumer Protection > Financial Education & Literacy > Money Smart - A Financial Education Program > Small Business

Money Smart - A Financial Education Program

Money Smart Home

Página de inicio en español

Teach Money Smart

Money Smart for Adults

Money Smart for Young People

Money Smart for Older Adults

Money Smart for Small Business

Train-the-Trainer Program

Implementation Resources

Learn Money Smart

Computer-Based Instruction

Money Smart Podcast Network (MP3)

Resources

Money Smart News

Money Smart Alliance Members

Press Releases and Publications

Contacts

Money Smart for Small Business

Vea esta página en español

Money Smart for Small Business (MSSB) provides a practical introduction to topics related to starting and managing a business. Developed jointly by the Federal Deposit Insurance Corporation (FDIC) and the U.S. Small Business Administration (SBA), this instructor-led curriculum consists of 13 modules (download the MSSB Flyer). FDIC and SBA invites eligible organizations to begin teaching this free curriculum right away!

The curriculum can be downloaded, but it is also available in CD format.

MSSB Trainings for aspiring and existing entrepreneurs are conducted by the members of the Money Smart Training Alliance.

MSSB Alliance members can be contacted to find available training near you (List of MSSB Alliance Members (Excel 25KB)

(Microsoft Excel Help)

MSSB is designed to be delivered to new or operating small business owners - persons without formal business training - by financial institutions, small business development centers (SBDCs), city/county economic development offices, faith-based organizations and others. The curriculum is a tool for bank-community partnerships. For example, bank staff could deliver the curriculum in collaboration with small business resource providers.

The Training Modules

The topics for the training modules provide a practical introduction to aspects of starting and managing a business that can be taught in any order or independently in 60 to 90 minutes. Each module includes a fully scripted instructor guide, participant workbook, and PowerPoint slides. In addition to grounding participants in the basics, the curriculum serves as a foundation for more advanced training and technical assistance.

Is Owning a Business a Good Fit for You? -- NEW!

S OWING & Business & Good Fit for Tout - 14EF

Organization Types

Managing Cash Flow -- NEW!

Time Management

Financial Management

Record Keeping

Planning for a Healthy Business -- NEW!

Credit Reporting

Risk Management

Insurance

Tax Planning and Reporting

Selling a Small Business and Succession Planning



HOME

PRODUCT CATALOG

CONTACT US

Promotional Items

Categories

- About FDIC
- Banking Resources
- Consumer Resources
- Deposit Insurance
- · Money Smart Learn
- · Money Smart Teach
 - For Youth
 - For Adults
 - For Small Business
 - Train-the-Trainer Resources
 - Promotional Items
 - Brochures
- Subscriptions
- For Banks Only
- FDIC Only



Money Smart for Adults
Two-Sided
(English/Spanish)
Promotional Flyer

view product



Money Smart for All
Ages MP3 (Audio)
Version Two-Sided
(English/Spanish)
Promo Flyer
view product



Money Smart for
Elementary School
Students 2-Sided
(English/Spanish) Flyer
(PDF)
view product



Money Smart for Older
Adults Two-Sided
(English/Spanish) Flyer

view product



Money Smart for Small Business Two-Sided



Money Smart for Young
Adults Two-Sided



Money Smart for Young
People and Teacher



Teacher Online
Resource Center



Success Tips

Resources

Tools

Tips



Learning Objectives

- Recap
 - What it is
 - Why it was created
 - Who can benefit
 - How they benefit
 - Getting started!



Key Points To Remember

- Curriculum is free
- A stand-alone product
- A complete package
- Out-of-the box ready
- Customizable
- Objective information from the FDIC
- Available in English and Spanish
- An award-winning curriculum that can bring proven results



Parking Lot





THANK YOU!

For any additional questions that were not covered during the training or need additional clarification:

Paola Diaz, MSSB National Point of Contact

pdiaz@fdic.gov

202-898-7184

