Regional Outlook

FEDERAL DEPOSIT INSURANCE CORPORATION

FOURTH QUARTER 1998

FDIC CHICAGO REGION



DIVISION OF

JOHN D. WEIER, REGIONAL MANAGER

JOAN D. SCHNEIDER, REGIONAL ECONOMIST

MICHAEL J. FEENEY, FINANCIAL ANALYST

In Focus This Quarter

◆ Merger and Acquisition Activity in the U.S. Banking Industry: Trends and Rationale—The size and value of recent mergers and acquisitions (M&A) in the banking industry have received much attention, yet the activity is a continuation of a longer-term trend and is one aspect of a broader national and global wave of business mergers. For banks, deregulation, competitive pressures, market valuations, synergistic opportunities, technology, globalization, and managerial incentives are among important drivers of the trend. By identifying the rationale and incentives for bank M&A activity, industry participants can better understand and evaluate the risks and challenges facing merged institutions. See page 5.

By Steven E. Cunningham, John F. Sherman

• *Risks and Challenges for Consolidating Institutions*—M&A activity creates significant challenges for bank managers, including combining management teams, integrating technology, realizing the benefits of diversification, and maximizing operating economies. As premiums paid in bank M&A deals have escalated, some industry observers have questioned whether the promised benefits of the transactions can be realized. Institutions in the process of integrating an acquired entity may be especially vulnerable to a downturn in the economy. *See page 11.*

By John F. Sherman

◆ Industry Consolidation Presents Unique Risks and Challenges for Community Banks—Industry consolidation has created competitive challenges for small banks and highlights traditional obstacles related to operating scale and scope. Aside from merging with or selling to competitors, some small banks are addressing consolidation challenges by outsourcing business functions, expanding the use of nondeposit funding sources, partnering with other banks and nonbanks, capitalizing on personalized service, and focusing on niche markets. While these adaptive strategies may help community banks meet the challenges of industry consolidation, they potentially complicate these institutions' operations and risk profiles. See page 14. By Steven E. Cunningham

Regional Perspectives

• *Region's Economic and Banking Conditions*—The Region's economic and banking sectors remain healthy but face various challenges amidst an aging cyclical expansion...current events suggest that some recently favorable trends may have limited upside potential and greater downside risks. *See page 19.*

◆ Household Sector's Behavior Affects Credit and Interest-Rate Risk Profiles of Insured Institutions—Households' recent spending spree has depended on income growth, debt restructuring, the assumption of additional debt, and appreciating asset values...despite favorable economic conditions, consumer credits dominate charge-offs in the Region...thus, underwriting standards for consumer loans and their credit quality may deserve more attention in light of households' elevated debt relative to income...household behavior also is affecting the composition and maturity structure of loan portfolios, which may increase institutions' exposure to interest rate risk. See page 21.

By the Chicago Region Staff

The *Regional Outlook* is published quarterly by the Division of Insurance of the Federal Deposit Insurance Corporation for the following eight geographic regions:

Atlanta Region (AL, FL, GA, NC, SC, VA, WV) Boston Region (CT, MA, ME, NH, RI, VT) Chicago Region (IL, IN, MI, OH, WI) Dallas Region (CO, NM, OK, TX) Kansas City Region (IA, KS, MN, MO, ND, NE, SD) Memphis Region (AR, KY, LA, MS, TN) New York Region (DC, DE, MD, NJ, NY, PA, PR, VI) San Francisco Region (AK, AZ, CA, FJ, FM, GU, HI, ID, MT, NV, OR, UT, WA, WY)

Single copy subscriptions of the *Regional Outlook* can be obtained by sending the subscription form found on the back cover to the FDIC Public Information Center. Contact the Public Information Center for current pricing on bulk orders.

The *Regional Outlook* is available on-line by visiting the FDIC's website at www.fdic.gov/ publish/regout. For more information or to provide comments or suggestions about the Chicago Region's *Regional Outlook*, please call John Weier at (312) 382-7512 or send an e-mail to *jweier@fdic.gov*.

The views expressed in the *Regional Outlook* are those of the authors and do not necessarily reflect official positions of the Federal Deposit Insurance Corporation. Some of the information used in the preparation of this publication was obtained from publicly available sources that are considered reliable. However, the use of this information does not constitute an endorsement of its accuracy by the Federal Deposit Insurance Corporation.

Chairman	Donna Tanoue
Director, Division of Insurance	Arthur J. Murton
Executive Editor	George E. French
Editors	Lynn A. Nejezchleb Maureen E. Sweeney
Publications Manager	Teresa J. Franks

To the Reader:

The *Regional Outlook* is intended to enhance readers' understanding of risks and trends affecting FDIC-insured institutions. The editorial staff welcomes the comments of any reader who is willing to take a few minutes to complete the attached survey. Return the survey in the enclosed envelope or fax to (202) 898-8636.

You may also access the survey through the FDIC Internet site at *www.fdic.gov*. FDIC employees may take the survey via the DOI homepage on the FDICnet.

All feedback is confidential. Thank you for your time and thought.

Sincerely,

George French Executive Editor

The *Regional Outlook* has three *In Focus* articles that address national issues and a *Regional Perspectives* article that analyzes the economic and banking conditions in each of the eight FDIC supervisory regions.

	0 No Opinion	1 Strongly Disagree	2 Disagree	3 Agree	4 Strongly Agree
1 The <i>In Focus</i> articles improve my understanding of risks affecting the financial institutions of interest to me.					
2 The <i>Regional Perspectives</i> article improves my understanding of risks affecting the financial institutions of interest to me.					
3 The <i>Regional Perspectives</i> article is relevant to my geographic area of interest.					
 4 How would you prefer the geographic boundaries be delineated □ by the FDIC's eight supervisory regions—Atlanta, Boston, Clower Work, and San Francisco (current format) □ by a smaller geographic location, such as □ by a larger geographic boundary, such as 	hicago, Da				
5 The length of the In Focus section is \Box just right \Box too long \Box too short					
6 The length of the Regional Perspectives article is □ just right □ too long □ too short					
7 What other topics would you like to see in future editions?					
8 Additional comments and suggestions					
9 I am affiliated with: □ FDIC □ Federal regulatory agency (non-FDIC) □ Other		nt			

Merger and Acquisition Activity in the U.S. Banking Industry: Trends and Rationale

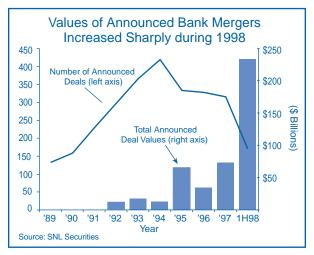
- The size and value of recent mergers and acquisitions in the banking industry have received much attention, yet the activity is a continuation of a longer-term trend and is one aspect of a broader national and global wave of business mergers.
- Deregulation, competitive pressures, market valuations, synergistic opportunities, technology, globalization, and managerial incentives are among the important drivers of bank merger and acquisition activity.
- By identifying the rationale and incentives for bank merger and acquisition activity, industry participants can better understand and evaluate the risks and challenges facing merged institutions.

Merger and acquisition (M&A) activity among banking companies is changing the industry's structure. The number of insured commercial banks in the United States, which held relatively steady during the FDIC's first 51 years of existence, has declined by one-third since year-end 1984, resulting in just under 9,000 commercial banks at the end of the second quarter of 1998. The number of banking organizations (bank holding companies, independent banks, and thrifts) also has declined precipitously since the mid-1980s.

The recent flurry in M&A activity by banking companies has attracted significant attention as the magnitude of transactions has escalated. As shown in Chart 1, the announced values of bank mergers have increased sharply in recent years. However, increased consolidation activity is not unique to the banking industry: The United States is now experiencing the fifth major wave of business M&A in this century, which is in turn part of an unprecedented level of worldwide M&A activity. According to data from *Mergerstat*, the value of M&A deals announced for all U.S. industries during the first half of 1998, measured both absolutely and as a percentage of nominal gross domestic product, exceeded the value of announced transactions for any full calendar year on record.

The factors that have contributed to this activity, including the availability of capital, technological change, and

CHART 1



globalization, are particularly important to the banking industry. Indeed, according to data from *SNL Securities*, the announced values of banking M&A have accounted for roughly one-third of all U.S. merger activity for the first half of 1998, exceeding any full calendar year percentage since the data have been collected (1989). This article will briefly describe the factors that are driving M&A activity in banking.

Why Are Banks Merging?

Deregulation

Historically, state regulations and boundaries dictated the structure of commercial banking in the United States. Not until the 1980s did most states remove or substantially relax intrastate branching restrictions. Subsequently, the Riegle-Neal Interstate Banking and Branching Act removed most remaining restrictions to interstate expansion—restrictions that had been significantly liberalized by a 1985 U.S. Supreme Court decision (*Northeast Bancorp v. The Board of Governors of the Federal Reserve System*) that upheld the ability of states to reduce restrictions on entry by out-of-state holding companies.¹ As recently as January 1994 only 10 commercial banks owning 30 branches operated across state lines. By early 1998, 165 institutions owned 12,694 interstate branches.²

¹ "Interstate Banking—The Past, Present and Future," *FDIC Banking Review*, Fall 1996.

²Figures provided by the FDIC's Division of Research and Statistics.

There is some evidence that the recent increase in expansion and branching opportunities arising from deregulation has led to improved efficiencies and profitability, both from M&A activity and from intracompany consolidation of bank subsidiaries by multibank holding companies. In addition, the recent easing of Federal Reserve Board restrictions governing Section 20 securities underwriting subsidiaries of bank holding companies and favorable bank operating subsidiary rule interpretations by the Office of the Comptroller of the Currency have made expansions into new lines of business and mergers across financial sectors more feasible. For example, according to data provided by SNL Securities, since the beginning of 1997, 47 banking companies have purchased investment banking units, investment advisors, or broker-dealers.

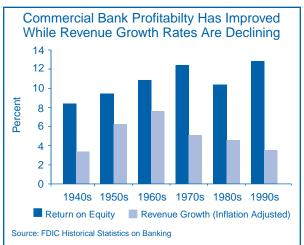
Increasing Competition

Significant changes in the competitive environment also have contributed to the trend in bank M&A activity. One way to consider competition in an industry is through the "industry life cycle" framework. In this framework, an industry is generally categorized into one of four stages—start-up, rapid growth, mature, or decline. In each stage, firms are likely to take certain actions in response to the competitive environment. As discussed below, banking best fits the criteria for an industry in the mature stage. These criteria include declining revenue growth, improving profitability, increasing competition, and a shortage of investment opportunities relative to the amount of capital being generated.

As shown in Chart 2, over the long term, commercial banks have experienced the declining trend in revenue growth and the improving trend in profitability that characterize a mature industry. The average annual revenue growth rate by decade, adjusted for inflation, has declined since the 1960s. Profitability, as measured by the average annual return on equity by decade, has steadily improved since the 1940s, with the exception of the crisis period of the 1980s.

Competition in a mature industry often intensifies as competitors focus on sustaining market share as revenue growth rates slow. In banking, recent changes in the operating environment have stimulated a dramatic increase in competition. Specifically, barriers to entry into the industry have fallen: Capital is plentiful, experienced managerial talent is available (as a result of the many mergers), and regulatory restrictions have been relaxed. Technological and financial innovations also

CHART 2

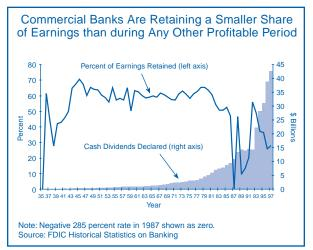


are influencing how banks compete by enabling them to manage disparate operations with broader product arrays more efficiently. Moreover, as a result of intensifying nonbank competition and continuing evolution in distribution systems, some banking services have come to resemble commodities. Consequently, brand loyalty appears to be declining and banks are experiencing reduced influence over pricing.

The final criterion for a mature industry, a shortage of investment opportunities relative to the level of capital being generated ("excess capital"), as discussed below, has become an obstacle for banks. Although generating and retaining capital increase the level of protection from insolvency risk for depositors and the FDIC, rising capital levels without a corresponding increase in profitability reduce returns on equity and, thus, returns to shareholders. Attempts to increase assets relative to equity capital in an industry with excess capital also can be undesirable because competition drives the yield on available investments to levels that either dilute current earnings or fail to compensate adequately for the amount of risk taken. (See "Bank Earnings: Competitive Pressures and Risks," Regional Outlook, Fourth Quarter 1997.) Alternatives for managing capital in such an environment include dividends, share repurchases, and M&A transactions; banks have pursued all three.

Commercial bank cash dividend payments have reached record levels in the 1990s. In fact, the level of earnings retained over the past two years (26 percent in 1996 and 28 percent in 1997) was the lowest during a noncrisis period since the FDIC's inception (see Chart 3). A large percentage of these dividend payments is made to bank

CHART 3



holding companies, which, in turn, use the funds to repurchase common stock-another means of reducing book capital, increasing financial leverage, and improving return on equity. According to data compiled by Keefe, Bruyette & Woods, Inc., share repurchases by the top 25 banking organizations increased in each quarter during 1995 and 1996 and reached an all-time high of \$11.5 billion in the first guarter of 1997, but have declined steadily since then. There are at least two likely reasons for this trend. First, the continued escalation in share prices through the first half of 1998 made repurchases more expensive. Second, as share prices increase, the "pooling of interests" method of accounting for a merger becomes more attractive; however, it carries certain Securities and Exchange Commission restrictions on share repurchases both before and after the transaction. Therefore, as values rise, institutions considering future mergers are less likely to initiate repurchase programs.

The third capital management alternative, M&A, offers potential benefits to both parties to the transaction. M&A may permit acquirers to deploy excess capital while improving earnings through operating and financial economies, diversification of revenues and geographic exposures, and greater management



expertise. M&A also can provide access to new products—a common objective of competitors in mature industries. For institutions acquired through a purchase transaction in which ownership rights are relinquished, mergers provide a means of returning capital to shareholders rather than attempting to remain independent in an increasingly competitive environment.

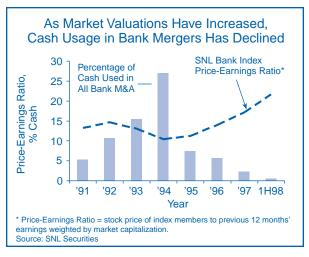
Market Valuations

The increased market values commercial banking companies have experienced through the first half of 1998 played a major role in recent M&A activity, as common stock increasingly has been used as "currency" in transactions, especially the largest mergers. More valuable stock allows banks to issue fewer shares to execute mergers, which reduces the potential dilutive effects to shareholders. Through mid-April 1998, the amount of cash used to fund all U.S. business mergers (13.4 percent) had reached the lowest point in ten years.³ Similarly, the aggregate cash amount of announced bank deal values through the first half of 1998 was less than 1 percent and reflects a steady decline since 1994. There appears to be a strong relationship between bank stock valuations and the level of cash committed in bank M&A activity since 1991 (see Chart 4), although this relationship is obviously influenced by large, stockbased mergers.

Record earnings, positive market assessments of earnings quality and stability, and continued consolidation expectations sparked the upward trend in bank stocks through June 1998. The value of the *SNL Bank Index*, which is composed of publicly traded banking companies, quadrupled between January 1990 and June 1998 and far outstripped gains in the broader S&P 500 over the same period. The result was a rise in bank stock prices as a multiple of earnings per share (the price-

³ As reported by the *Wall Street Journal*, April 16, 1998, p. C1.

CHART 4



earnings ratio) both absolutely and relative to the S&P 500. For example, according to the price-earnings ratio for the SNL Bank Index, at year-end 1994, investors paid \$9.76 per dollar of bank earnings; on June 30, 1998, investors paid \$22.88 per dollar of earnings. Over the same period, the price-earnings ratio of the SNL Bank Index relative to the S&P 500 increased from 65 percent to 79 percent.

From a corporate finance perspective, firms create wealth for shareholders by generating returns on invested long-term debt and equity capital that exceed their combined cost. Since long-term debt is used less in banking than in other industries, Credit Suisse/First Boston uses return on equity less the cost of equity capital as a proxy for measuring wealth generation by banks.⁴ As shown in Chart 5, over the long term, increases in the price-earnings ratio for banks relative to that for the S&P 500 tends to track with the banking industry's ability to generate returns on equity in excess of the cost of equity capital. Through 1997, high levels of industry profitability, low market interest rates, and market expectations of more stable long-term industry earnings had driven the spread between the return on and cost of equity capital to unprecedented levels.

Following the strong performance through the first half of 1998, the SNL Bank Index lost 21 percent of its value during the third quarter of 1998 (all during the month of August) because of concerns about corporate earnings, international exposures, the flat yield curve, and the ability of banking companies to expand market-sensitive

revenues. Over the same period, the S&P 500 declined only 10 percent. Likely in response to relatively poor stock market conditions, only 75 bank mergers were announced during the third quarter of 1998- a 30 percent decline from the second quarter-with over half announced during July. According to SNL Securities, only 32 bank mergers were announced in August and September 1998, the lowest number for any two-month period since March and April 1997, when 31 mergers were announced. The August 1998 decline in the SNL Bank Index was the largest monthly decline since a 7 percent drop in March 1997. In addition, the average price-earnings ratio for the index relative to the S&P 500 during third-quarter 1998 was the lowest in eight quarters. Consistent with the aforementioned relationship between bank stock valuations and the level of cash committed to bank M&A activity, the amount of cash committed to mergers in September increased significantly.

Synergistic Opportunities

A primary motive for M&A activity is to increase the value of the combined company by creating synergies. In other words, through some combination of cost cutting and revenue growth, M&A can produce additional wealth for shareholders of the combined company beyond what the companies operating independently could generate. Although each transaction has unique characteristics, most bank M&A generate additional value from some combination of operating economies, diversification of revenues and geographic exposures, financial economies, and transfer of management expertise.

Operating economies are achieved by eliminating overlapping administrative functions and infrastructure as



Bank Stock Values Relative to the Broader Market Reflect Ability to Generate Equity Returns in Excess of Costs 4.0 Return on Equity Less Estimated Cost of Equity (right axis) 2.0 0.0 -2.0 Percent Percent 4.0 60 -6.0 -8.0 40 Bank Price-Earnings Ratio Relative to S&P 500 (left axis) -10.0 20 -12.0 0 -14.0 '73 '79 '97 '55 '58 '61 '64 '67 '70 '76 '82 '85 '88 '91 '94 Year Source: Credit Suisse/First Boston

Chicago Regional Outlook

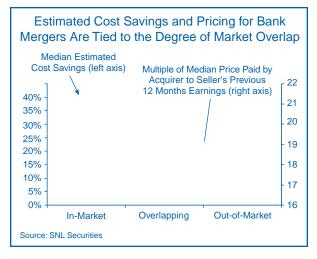
CHART 5

⁴ "Value-Based Analysis of Banks," Credit Suisse/First Boston, Equity Research-Americas, June 4, 1998.

well as by using existing distribution networks to crosssell products and services to generate revenue gains. However, the degree to which these benefits materialize will depend on the specific characteristics of the merger partners and their markets. For example, a review of 48 banking company mergers from 1995 through the first half of 1998, where the seller held more than \$1 billion in assets, revealed estimated cost savings that increased with the degree of market overlap (see Chart 6). Expected cost savings should translate into an increase in a firm's value. This appears to be the case in this sample, as the median price paid by acquirers as a multiple of the target's previous 12 months' earnings increased with the level of expected cost savings. Although perceived cost savings have contributed to bank M&A activity, whether the gains actually materialize hinges on execution, as discussed in "Risks and Challenges for Consolidating Institutions" in this issue.

Whereas mergers in overlapping markets provide opportunities for cost cutting, value creation from revenue enhancements is more likely to materialize in M&A transactions across markets and industries. Such mergers can be expected to lead to increased diversification of revenues and geographic exposures. These expectations may be driving the recent trend in acquisitions of investment banking units and brokerage houses by banking companies. As traditional interest-spread income has stagnated, many institutions have focused on expanding noninterest sources of revenue. At June 30, 1998, noninterest income made up 40 percent of net operating revenue (net interest income plus noninterest income) for all commercial banks, compared with only 25 percent in 1984. Similarly, geographic expansion can

CHART 6



reduce a firm's dependency on local, undiversified economies. Supporting this notion, a May 1998 working paper by the *Federal Reserve Bank of Philadelphia* found that economic benefits are strongest for banks engaged in interstate expansion, especially for mergers that diversify macroeconomic exposures.⁵

As an institution's size increases through M&A activity, financial economies may result from greater access to nondeposit funding alternatives as well as traded and over-the-counter off-balance-sheet financial instruments. As of June 30, 1998, commercial banks with assets less than \$1 billion funded approximately 80 percent of assets with domestic deposits, compared with roughly 50 percent for commercial banks with assets greater than \$1 billion—reflecting how funding flexibility and accessibility increase with scale. Access to money and capital markets is enhanced for larger institutions through potentially lower transaction costs and increased coverage by securities analysts and rating agencies. For the same reasons, large banks are also the primary users of off-balance-sheet financial derivatives.

Differences in the ability of managers to operate institutions efficiently may also provide impetus for acquisitions. As Federal Reserve Board Chairman Alan Greenspan noted in recent testimony, "there are considerable differences in the cost efficiencies of banks within all bank classes, implying that there is substantial potential for many banks to improve efficiency of their operations, perhaps through mergers."6 Thus, managers of more efficient banks may acquire less efficient competitors in an attempt to increase the latters' value through improved management. As shown in Chart 7 (next page), the efficiency ratios7 of bank holding companies improved significantly from 1987 to 1997. However, continued disparities in efficiency among companies, as reflected by the upward slope of the lines in Chart 7, may offer additional opportunities for M&A activity.

Technology and Globalization

The application of technology to nearly every aspect of banking offers the potential for more streamlined oversight, management, and evaluation of far-flung

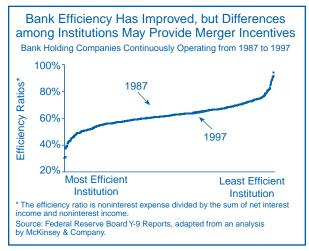
Chicago Regional Outlook

⁵ *The Dollars and Sense of Bank Consolidation,* Working Paper No. 98-10, The Federal Reserve Bank of Philadelphia.

⁶ Testimony before the Committee on the Judiciary, U.S. Senate, June 16, 1998.

⁷ The efficiency ratio is calculated by dividing noninterest expense by the sum of net interest income and noninterest income. The ratio can be interpreted as the cost to generate each dollar of revenue.

CHART 7



operations both domestically and internationally. Consequently, technology can facilitate merger activity. Moreover, some insured institutions may turn to mergers with compliant partners as a solution to Year 2000 computer problems.

In a June 1997 speech to the Institute for International Economics, Deputy Treasury Secretary Lawrence Summers credited information and communication technologies as a contributing factor to the trillion-dollar-a-day volume of cross-border capital flows.⁸ Although the number of insured branches of foreign banks and the number of foreign offices of insured domestic banks have both declined in recent years, increasingly interconnected financial markets, firms, and customers have heightened the potential for competition across borders and continents.


The scale, scope, and structure of many foreign competitors may promote combinations by U.S. institutions looking to enhance competitiveness in the global arena. Approval of proposed large mergers announced in early 1998 will elevate several U.S. banking companies to banking's global elite in terms of assets and market capitalization. Mergers among large European financial institutions in anticipation of the European economic and monetary union may spur U.S. multinational banks to consider strategic mergers across financial sectors.

Management Incentives

Other factors that may drive M&A activity are related to managers' compensation, special reward structures, and job security. Industry observers have noted that executive salaries are highly correlated with company size and revenues. Some analysts have noted that compensation of bank executives rises as assets expand, regardless of the source of the expansion. *Bear, Stearns & Company* opined in June 1998 that bank mergers would continue partly because "executive compensation in banking is correlating more with asset size than with any other financial performance measure."

Special reward structures also may influence acquisition programs. Large salary increases and special merger bonuses have been observed recently for executives of large acquiring banking companies. Amassed stock

holdings and options may offer significant wealth for managers who decide to sell. Additionally, managers may take actions to lessen the likelihood of takeover and the corresponding probability of job loss. Such defensive managers may undertake acquisitions to avoid having their own banks targeted for purchase.



Summary and Conclusions

By identifying the rationale and incentives for bank M&A activity, regulators and industry participants can better understand and evaluate the risks and challenges facing merged institutions. The recent wave of banking industry M&A activity has been stimulated by a number of factors, including deregulation, increasing competition, market valuations, synergistic opportunities, technology and globalization, and management incentives. Although the pace of M&A activity may slow in the short term due to such factors as a stock market downturn or concern about Year 2000 implementation issues, the presence of multiple drivers will likely extend the consolidation trend well into the future.

Steven E. Cunningham, CFA, Senior Financial Analyst scunningham@fdic.gov John F. Sherman, CFA, Senior Financial Analyst jsherman@fdic.gov

⁸ "Promoting Global Financial Stability: The G-7 Agenda," delivered to the Institute for International Economics, June 12, 1997.

Risks and Challenges for Consolidating Institutions

- Bank merger and acquisition (M&A) activity creates significant challenges for bank managers, including combining management teams, integrating technology, realizing the benefits of diversification, and maximizing operating economies.
- As premiums paid in M&A transactions have escalated, some industry observers have raised concerns over whether the assumptions concerning potential earnings and strategic benefits can be realized.
- Institutions in the process of integrating an acquired entity are likely to be especially vulnerable to a downturn in the economy.

Merging institutions are under great pressure to execute the combination smoothly and realize its anticipated benefits. On the basis of anticipated earnings improvement and other strategic benefits, M&A deals are often executed at premiums substantially above recent market prices. As a result, financial market participants closely scrutinize post-merger results. Senior management of the merged entities, who typically are instrumental in convincing shareholders to agree to the transaction, are responsible for ensuring that expectations are realized. Entities that have demonstrated a proficiency at executing mergers have been regarded favorably by the capital markets. For some organizations, merging has effectively become a line of business. Alternatively, those that struggle after a merger may experience poor financial performance and could potentially become targets for acquisition themselves.

Execution Risk

The term "execution risk" often is applied to potential obstacles to integrating merging institutions. According to some analysts, execution risks are the primary risk in these combinations. These risks stem from a variety of uncertainties that arise following a merger: Can the new institution combine its management teams, integrate technological systems, realize the benefits of diversification, and maximize operating economies, all without interrupting services? Each of these uncertainties, summarized below, presents significant challenges to bank managers.

Management

Combining the management teams of consolidating companies is a critical first step in the transition process. Lines of reporting and authority must be delineated, and compensation arrangements coordinated and aligned with corporate goals. All of this must be accomplished without alienating critical personnel. The most difficult aspect may involve intangible cultural differences. A recent poll by *Hewitt Associates*¹ of human resource managers of 218 large U.S. companies identified integrating organizational cultures as the "top challenge" in mergers. While some level of turnover must be expected, losses of key personnel and interruptions in service can result in dissatisfied customers, which in turn can lead to poor financial performance.

Technology

Technological advances often are identified as the single greatest enabler of the wave of bank consolidation; however, smoothly integrating existing systems and maximizing potential benefits of technology can be difficult. A *Federal Reserve Board*² study of



nine recent mergers concluded that the most frequent and serious problem merging institutions encountered was unexpected difficulty in integrating data processing systems and operations. The faster systems can be consolidated, the sooner cost savings can be realized; however, disruptions in service or breakdowns in control mechanisms may be less likely with a more measured integration timetable. Rather than attempting to integrate existing, sometimes incompatible systems, many merger partners have chosen to maintain parallel operations while integrating data processing systems over time. Year 2000 compliance efforts add yet another layer of complexity to these endeavors.

Diversification

M&A transactions provide an opportunity to diversify risk exposures, thereby potentially decreasing earnings volatility and moderating the effect of economic down-

¹ "Career Tracks: Personnel Execs: Toughest Job in Mergers Is Blending." *American Banker*, August 10, 1998, p. 6.

² "The Efficiency Effects of Bank Mergers: An Overview of Case Studies of Nine Mergers." *Journal of Banking & Finance*, March 1998, vol. 22, no. 3, pp. 273–291.

turns on an institution's performance. However, diversification creates added complexity for bank managers. They may have little practical experience with new product lines or new geographic markets and as a result they may not fully understand the risks involved in these new areas.

Operating Economies

The degree to which anticipated operating economies are realized hinges on management's ability to carry out multiple objectives. To achieve anticipated revenue enhancements, managers of consolidating institutions have attempted to promote a culture of cross-selling new and existing products to a broader customer base in new markets, often through new distribution networks. At the same time, they have sought to reduce expenses by eliminating redundant administrative functions. Underlying these efforts is the need to establish strong internal controls and develop appropriate risk management systems.

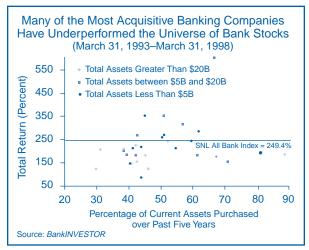
Are Expectations Unreasonable?

As premiums paid to carry out M&A transactions have escalated, some industry analysts have viewed the assumptions regarding the expected earnings and strategic benefits as aggressive, raising uncertainty as to whether these benefits can be realized. Shares of banking organizations that have been active acquirers have not necessarily outperformed the universe of bank stocks, even before the recent market volatility. According to BankINVESTOR, for the five-year period ending March 31, 1998, most of the returns of the most acquisitive banking organizations across three separate size categories lagged the SNL Bank Index (Chart 1). This lag may be due to investor concerns about whether and to what extent the anticipated benefits of merger activity will be realized. For example, the assumed benefits related to economies of scale and diversification may be overoptimistic.

Benefits of Scale

Economies of scale associated with greater size and capacity are commonly identified as a potential benefit of consolidation. Large banks make substantial capital investment in areas such as technology and deliverysystem infrastructures; spreading these costs across a larger customer base may lead to greater efficiency. However, some observers question whether there is a limit to benefits of scale. Federal Reserve Board Chair-

CHART 1



man Alan Greenspan testified before the Senate Judiciary Committee in June 1998 that "there are no clearcut findings that suggest bank mergers uniformly lead to efficiency gains. Returns could be muted by large company inefficiencies, and their customers may face bureaucratic inflexibility." Perhaps the increased complexity of larger institutions combined with their involvement in more nontraditional activities offset the advantages of larger scale.

Benefits of Diversification

Another common goal of M&A activity is to promote diversification of revenue streams. The relaxation of regulatory restrictions on geographic expansion and permissible activities has made possible new combinations of revenue sources. However, the extent to which combining traditional banking with a broader range of activities will yield a diversified income stream is not yet clear. Industry analysts often point to the declining share of total revenues from net interest income as an example of improved diversification and potentially less volatile earnings. However, others argue that, like margin-related income, fee income from activities such as mutual fund sales, investment management, and brokerage operations is sensitive to both increasing interest rates and deteriorating economic conditions.

Cost of Capital

Failure to meet performance expectations following a merger can lead to negative market assessments of earnings quality and stability. As creditors and investors view an institution's performance less favorably, they require a higher rate of return on capital markets instruments. While cost of capital always has been important for institutions that rely significantly on capital markets as a funding source, changes in the competitive environment have made it a critical issue for all banking organizations. Technological advances and deregulation now permit low-cost competitors to enter previously insulated markets. (See "Merger and Acquisition Activity in the U.S. Banking Industry: Trends and Rationale" for a discussion of changes in the competitive environment.) Competitors with a lower cost of capital often can provide services at a lower price, or they can accept similar risks in exchange for a lower expected return. Such competition may lead higher-cost competitors to pursue higher-yielding but riskier investment alternatives.

Economic Conditions

The M&A activity of the past few years has occurred in an environment of nearly ideal economic conditions. As a result, many of the new business combinations have yet to be tested by a downturn in the economy. Until these new entities experience a full business (and credit) cycle, the results of the M&A activity cannot be fully assessed.

Regardless of whether the long-term objectives of M&A activity are achievable, institutions that are transitioning to a new structure following a merger are likely to be especially vulnerable to deteriorating economic conditions. The experience of newly chartered institutions during the 1980s banking crisis is an example of deteriorating economic conditions interrupting this transition period. According to the FDIC's recent study, History of the Eighties—Lessons for the Future, more than 16 percent of institutions chartered during the 1980s failed by 1994, compared with just 7.6 percent of preexisting institutions. The study attributed the high failure rate to a combination of "powerful competitive pressures to assume greater risk with relative inexperience in a demanding new environment." The competitive pressures included incentives to "leverage high initial capital positions, increase earnings per share, and meet stockholder expectations." Although recently merged institutions and newly chartered institutions are not identical, today's merger participants face many of the same pressures.

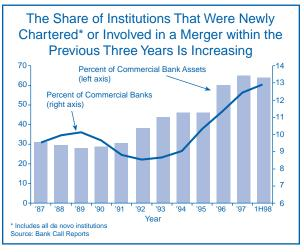
The percentage of institutions that have recently experienced a structural change is higher today than at any other time since the consolidation trend began. Institutions that were chartered or involved in a merger over the past three years represent nearly 13 percent of all commercial banks and 65 percent of commercial bank assets. (See *"Industry Consolidation Presents Unique Risks and Challenges for Community Banks"* for a discussion of the trend in newly chartered institutions.) As shown in Chart 2, these percentages have increased substantially in recent years. Much of the consolidation activity is occurring between institutions that have been part of the same holding company for extended periods; however, even these transactions present integration challenges that would be complicated by an economic downturn.

Summary and Conclusions

While substantial benefits may be derived from bank M&A activity, mergers impose heavy demands on bank managers and present potential risks to banking organizations, bank investors, and the insurance funds. Bank managers face significant challenges associated with executing the merger, including combining management teams, integrating technology, realizing the benefits of diversification, and maximizing operating economies. Additionally, uncertainty remains as to whether merger-related expectations can be fully realized. Finally, the process of integrating two institutions is complex and time-consuming. Should this process be interrupted by an economic downturn, these institutions may be especially vulnerable.

John F. Sherman, CFA, Senior Financial Analyst jsherman@fdic.gov

CHART 2



Industry Consolidation Presents Unique Risks and Challenges for Community Banks

- Industry consolidation has created competitive challenges for small banks and highlights traditional obstacles related to operating scale and scope.
- Some small banks that are not merging with or selling to competitors are addressing consolidation challenges by outsourcing business functions, expanding the use of nondeposit funding sources, partnering with other banks and nonbanks, capitalizing on personalized service, and focusing on niche markets.
- While these adaptive strategies may help community banks meet the challenges of industry consolidation, they potentially complicate the operations and risk profiles of these institutions.

Historically, commercial banking has been characterized by a large number of small institutions operating at the community level. Although the number of small, or community, banks (defined as those with total assets of \$500 million or less) has declined significantly since consolidation began in the 1980s, they continue to dominate the industry's demographics. At June 30, 1998, 92 percent (8,306) of FDIC-insured commercial banks held assets of \$500 million or less. Approximately 73 percent of these banks had no holding company or were subsidiaries of one-bank holding companies, and more than one-third operated only one office. The June 30, 1997, Summary of Deposits data present more evidence of the extent of community banking. On that date, twothirds of all commercial banks operated offices exclusively within a one-county area.

In terms of demographics, the structure of commercial banking continues to reflect the time when state and interstate banking and branching restrictions tended to limit rivalry in many local markets. However, recent changes in the structure, regulation, and operating environment of the financial services sector have affected commercial banks, especially smaller community banks. Specifically, industry consolidation has created new challenges for small banks arising from heightened competition and accentuates traditional small bank obstacles related to size and scope of operations.

Competitive Pressures

In addition to intensifying competitive pressures from nonbanks, industry consolidation has heightened competition among commercial banks. According to the Federal Reserve Board's Flow of Funds data, for the seven-year period ending on March 31, 1998, commercial banks' share of total financial assets in the U.S. economy declined nearly 6 percentage points to just over 20 percent. At the same time that banks are capturing a smaller slice of the financial services pie, mergers, acquisitions, and consolidation have set the stage for increased competition within the industry. Larger banks operating across state lines and in multiple markets via branches, mailings, or technology now vie for community bank customers. Moreover, the rebound in new bank charters over the past four years, an outgrowth of the consolidation trend, has increased the number of small bank competitors in many markets. The inaugural ABA Community Bank Competitiveness Survey¹ in 1997 reported that small bankers considered other community banks their chief competitors for deposit gathering and all types of lending, and considered large banks formidable competitors in commercial and consumer lending and deposit gathering. While competition among small banks in common markets has existed for some time, the emergence of larger institutions as challengers results largely from many of the merger motivators and drivers discussed in "Merger and Acquisition Activity in the U.S. Banking Industry: Trends and Rationale" in this issue.

New Chartering Activity

A secondary effect of industry consolidation, and a potential source of increased competition for preexisting community banks, is the recent trend in new bank charters. From June 1994 to June 1998, more than 500 commercial banks were established in 48 states. Although rebounding, the annual level of new chartering activity remains well below the peaks of the previous three decades. Industry observers attribute the recent increase in new charters to many factors, including the availability of displaced banking talent, strong economic growth, potential niche opportunities in mar-

As presented in the ABA Banking Journal, April 1997, p. 55.

ket segments underserved by larger banks, and the loss of local decision making and perceived service gaps as local banks are acquired by larger banks or are consolidated into far-flung multibank companies.

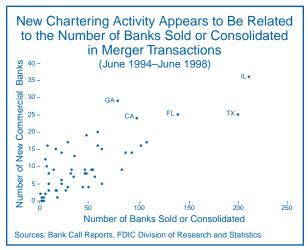
New bank activity is not concentrated in one region of the country. However, at the state level there appears to be a relationship between new chartering activity and the number of institutions sold or consolidated in merger and acquisition transactions (see Chart 1). Forty percent of all banks sold or consolidated and 27 percent of new charters from June 1994 to June 1998 were in Texas, California, Florida, Illinois, and Georgia.

As shown in Map 1, ten states currently host a high percentage of recently established community banks. Many of these states have experienced strong economic growth during this expansion and have a large number of banking offices owned by out-of-state institutions. These concentrations are especially noteworthy since newly chartered institutions often pursue aggressive growth to improve profitability, which may influence pricing and terms for competitors within their markets. Reflecting the recent surge in new banks, 57 percent of the 402 unprofitable commercial banks through the first half of 1998 had been in business less than four years, up from 17 percent at year-end 1994 (see Chart 2). As would be expected, the ten states highlighted in Map 1 rank among the top in terms of the percentage of small banks that were unprofitable during the first half of 1998.

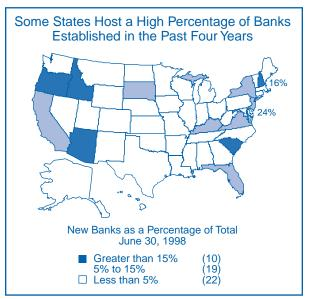
Challenges of Scale and Scope

A by-product of industry consolidation is the emergence of larger institutions. By definition, community banks operate with relatively less scale than their regional, super-regional, and money-center counterparts. As a result, small banks have limited ability to spread the costs of new investments or operating expenses across a broad asset base. This characteristic has traditionally forced community banks to spend more to generate each dollar of revenue than the rest of the industry, as measured by efficiency ratios.² The inability of many community banks to fund large expenditures, such as investments in technology, alternative delivery systems, or new business lines, may cause

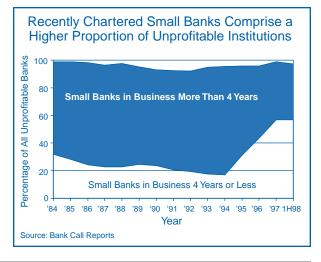
CHART 1



MAP 1

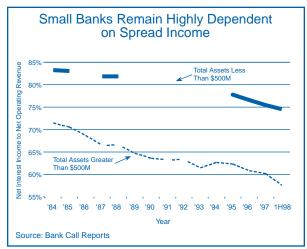






² The efficiency ratio is calculated by dividing noninterest expense by the sum of net interest income and noninterest income. The ratio can be interpreted as the cost to generate each dollar of revenue.

CHART 3



long-term competitive disadvantages. For example, *The Tower Group* estimates that 70 percent of 1997 information technology (IT) spending by banks was by the top 15 institutions.³ Smaller institutions competing with larger banks that are investing in technology to improve operational efficiency, increase customer convenience, or to better identify customer profitability, pricing strategies, or cross-selling opportunities may find a diminished presence in the marketplace. Consequently, small banks may face increasing competition for customers who are attracted to sophisticated pricing, wider product arrays, and multiple delivery channels offered by competitors.

Closely related to scale is the issue of scope of operations, both business line and geographic. Community banks' scale may limit their ability to expand into new business lines or activities, thereby reducing the degree of revenue diversification and resulting in dependence on spread income. Since many noninterest sources of revenue require scale to economically justify investment, small banks tend to derive a greater percentage of net operating revenue from spread income, as shown in Chart 3. Also, the limited geographic scope of many community banks may result in less loan portfolio diversification and greater exposures to local economic downturns. From a portfolio management perspective, lenders with more diverse loan portfolios that can spread risks over a broader customer and economic base may gain pricing advantages over less diversified competitors.

³ "How Much Do US Banks Spend On Information Technology?," The Tower Group Research Notes, www.towergroup.com.

How Are Community Banks Addressing Consolidation Challenges?

In response to competitive pressures arising from industry consolidation, community banks, new and old, appear to be adapting to meet strategic challenges to their long-term viability. Indeed, this summer, Federal Reserve Board Chairman Alan Greenspan told the Charlotte, North Carolina, Chamber of Commerce that "well-managed smaller banks have little to fear from technology, deregulation, or consolidation." Recent surveys and anecdotes reveal that small banks that are not selling to or merging with competitors are adjusting business practices to cope with the aforementioned pressures and challenges. Their strategies include outsourcing business functions, expanding the use of nondeposit funding sources, partnering with other banks and nonbanks, emphasizing personalized service, and developing niches or specialties. However, as described below, while these approaches may help small banks meet the challenges of consolidation, they potentially complicate the operations and risk profiles of these institutions.

Outsourcing

A recent survey by *Electronic Data Systems Corporation* and *Bank Earnings International LLP*⁴ found that community bankers are more concerned with controlling operating expenses than any other issue. This finding is not surprising given the cost savings expected from many recent mergers. The study also revealed that banks view IT as the most valuable tool for improving day-to-day performance—from controlling expenses to increasing fee income. Yet, according to *The Tower Group*, IT budgets as a percentage of total noninterest expenses for small banks are typically half of those for larger banks.⁵ As a result, some small banks are turning to outside parties to maximize the utility of expenditures, IT and others.

American Banker recently reported on a trend among small banks to outsource the origination of consumer loans. *The Tower Group* noted that third parties handled 2.7 million noncard, nonmortgage loan applications (mostly from small institutions) in 1997, and annual outsourced volume growth is projected to average 40 percent through 2002.⁶ Vendor networks designed to

⁴ American Banker, July 22, 1998, p. 16.

⁵ Computerworld, May 25, 1998, p. 20.

⁶ "More Banks Handing Off Nitty-Gritty of Consumer Lending," *American Banker*, June 12, 1998, p. 1.

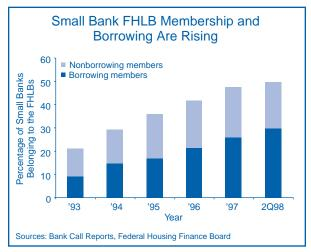
enable small banks to reduce hardware and personnel needs also have emerged and allow for more costefficient processing and cheaper access to customer information. Many small banks planning Internet-based or home banking also are turning to outside experts. Outsourcing certain business functions may allow for greater focus on profitable business lines, less risky access to state-of-the-art technology, cost savings, and more options for customers. However, these arrangements are not without risk. Indeed, FDIC-insured institutions have experienced difficulties in the past with indirect consumer lending, such as auto lending. Moreover, banks that outsource business functions may have less control over those functions and may become overreliant on third-party providers.

Nondeposit Funding Sources

As noted above, increasing competition for deposits has left some small banks searching for alternative funding sources to meet loan demand. On average each year from 1993 to 1997, 64 percent of small commercial banks experienced loan growth in excess of deposit growth. Similarly, six in ten banks responding to the 1998 ABA Community Bank Competitiveness Survey⁷ reported that deposit levels were not keeping pace with loan demand. In response, small banks are increasingly turning to nondeposit funding sources. From 1993 through the second quarter of 1998, the percentage of small banks using borrowings of any type increased from 48 to 56 percent. Over the same period, the percentage of small banks funding with borrowings other than overnight funds (Federal funds and repurchase agreements) increased from 20 percent to 35 percent, and the percentage reporting brokered deposits rose from 7 percent to 12 percent.

The rising number of commercial banks joining the Federal Home Loan Bank (FHLB) System in recent years, as reflected in Chart 4, is likely a symptom of the aforementioned funding trend. At June 30, 1998, nearly half of all small banks were FHLB members, compared with 21 percent at year-end 1993. On the same date, 90 percent of FHLB commercial bank members and 87 percent of FHLB commercial bank borrowers were small banks. In addition to providing a backup source of liquidity, the FHLB is essentially acting as an intermediary to the capital markets for banks with limited access. The relatively limited nondeposit funding options available to many small banks may explain their

CHART 4



increasing reliance on FHLB advances. At June 30, 1998, approximately 80 percent of small banks' nonovernight borrowings were FHLB advances.

The increasing liquidity of loan portfolios is becoming another funding alternative. Many small banks have used participation arrangements to sell off portions of loans to correspondent banks or have turned to Fannie Mae or Freddie Mac to sell mortgages. The securitization of other loan types also may become increasingly appealing as funding shortages persist and market opportunities for small banks increase. For example, in July 1998, *American Banker* highlighted the creation of a new commercial mortgage conduit established specifically to buy loans originated by community banks.⁸ The secondary market for the guaranteed portion of Small Business Administration loans also has been cited as a potential source of liquidity.

Although identifying and expanding the use of nondeposit funds may increase the flexibility of small banks, their use complicates asset-liability management. While net interest margins for small banks have yet to reveal significant compression, recent evidence suggests future declines. For example, a recent survey conducted by the *Federal Reserve Bank of Minneapolis* found that 57 percent of small bankers in the upper Midwest expect a shift away from deposit funding to decrease profitability.⁹

⁷ABA Banking Journal, February 1998, p. 47.

⁸ "Commercial Real Estate: New Conduit Plans to Help Small Banks Enter," *American Banker*, July 21, 1998, p. 29.

⁹ "Location Influences Community Bank Challenges," Fedgazzette, Federal Reserve Bank of Minneapolis, July 1998, p. 2.

Partnering

In an effort to expand revenue sources and attract and retain customers, smaller banks are expanding their spectrum of products and services through partnerships with other entities. The 1998 ABA Community Bank Competitiveness Survey found that 10 percent of community banks partnered with other banks in 1997, while nearly twice as many have teamed up with nonbanks. Over two-thirds of the survey's respondents considered their partnering approach profitable. The leading types of arrangements with other banks include loan participations, title insurance, data processing, credit card programs, and mortgage lending. Nonbank partnering has been used to expand offerings to customers such as brokerage, insurance, and travel agency services. However, like outsourcing, partnering could result in less control and overreliance on third parties.

Service Orientation

Small banks have long touted personalized service and local decision making as a competitive advantage. Influenced by the recent wave of merger and acquisition



activity in the industry, community bankers cited service as an area with great opportunity in the **1998 ABA Community Bank Competitiveness Survey**. Indeed, many community bankers have publicly welcomed consolidation as a chance to establish new relation-

ships and attract customers affected by integration problems and personnel shifting at larger acquiring or merging banks.

Establishing prudent relationships with smaller, underserved customers may present opportunities and profits for small banks. This may be especially true for small business customers, which may not fit more standardized lending models of larger banks yet remain acceptable credit risks. According to the Federal Reserve Board's second-quarter 1998 *Survey of Terms of Business Lending*, rates on small commercial and industrial loans earn the greatest spread of any size business loans. Further, a recent survey by *PSI Global* of small business owners in south Florida, which has seen a great deal of merger and acquisition activity in recent years, found that nearly one-quarter of respondents would move their business if their bank was purchased, exemplifying the extent to which small banks may be able to use service to capitalize on consolidation activity.¹⁰

Developing Niches or Specialties

Anecdotal evidence suggests that some small banks are specializing in narrow markets and niches. Some analysts and consultants have emphasized that community banks should not try to be what they are not, but should instead focus on a particular market segment or niche. By default, many small banks depend on their customers' local businesses and, through local expertise, may be better at serving specific industries than their larger competitors. However, a narrow focus may reduce portfolio diversification and could lead to greater exposures during an economic downturn.

Summary and Conclusions

Small banks are facing heightened competitive pressures from larger, merged institutions and from new banks. Their ability to respond to these pressures is restricted by traditional scale and scope limitations. Community banks are addressing these challenges by outsourcing business functions, utilizing nondeposit funding sources, partnering with other banks and nonbanks to diversify revenues and widen customer options, capitalizing on personalized service, and developing niches or specialties. While these strategies may help community banks meet the challenges of industry consolidation, they potentially complicate the operations and risk profiles of these institutions.

Steven E. Cunningham, CFA, Senior Financial Analyst scunningham@fdic.gov

¹⁰ South Florida Business Journal, May 22, 1998, p. 6.

Regional Perspectives

- The Region's economic and banking sectors remain healthy but face various challenges amidst an aging cyclical expansion.
- Households' recent spending spree and strong demand for homes have depended on income growth, the restructuring of existing debt, the assumption of additional debt, and appreciating asset values. Recent events suggest that at least some of these trends may have limited upside potential and greater downside vulnerabilities.
- Despite favorable economic conditions, consumer credits dominate net charge-offs in the Region. Underwriting standards for loans and the credit quality of those loans may deserve more attention in light of households' elevated debt relative to income.
- Consumers' recent behavior also is affecting the composition and maturity structure of loan portfolios of institutions in the Region, which may increase their exposure to interest rate risk.

Region's Economic and Banking Conditions

Regional Update: Economy

The Region's economy is healthy but remains vulnerable to repercussions from a recent deceleration in job and output growth in the five-state area. The slowdown is the result of both short- and longer-term developments. They include an inventory correction, disruptions from strikes against General Motors (GM), economic and financial turmoil abroad, and farm sector challenges, all of which are playing out in an aging cyclical expansion. In addition, stock market volatility could dampen confidence levels and the financial health of businesses and households.

Labor markets remained tight in the third quarter, when the Region's unemployment rate averaged 3.9 percent. This rate, more than half a percentage point below the national average, was slightly higher than the second quarter's historic low of 3.7 percent. Low unemployment partly explains why the Region's moderate 1.1 percent rate of job growth so far this year is running about a percentage point slower than nationally. This gap persists even though hiring by the Region's manu-



facturing sector resumed in late 1997 (see Chart 1, next page).

Two local United Auto Workers strikes against GM in June and July affected the Region's households and small businesses more heavily than elsewhere. At its height, about 90,000 GM employees in the Region were out of work, and many workers in supplier industries also experienced layoffs or reduced hours. Some analysts estimate that one-third to one-half of wages lost during the strike will not be recouped.

Commercial real estate markets are generally in good shape, but early warning signs—including more speculative projects—are appearing. Vacancy rates in most metropolitan statistical areas (MSAs) are low or moderate, but pockets of excess supply may be developing. Specifically, vacancy rates in industrial space in five of the Region's six major MSAs—especially in **Columbus**—are noticeably higher than a few years ago.

Residential real estate activity remains high. A 10.4 percent rebound in single-family building permits through August reflects favorable financing terms, mild weather, and sustained demand. Potential overbuilding of niche products (e.g., loft conversions and new construction in downtown areas) may need monitoring in select cities.

Agriculture sector developments suggest that farm income in the Region may fall by 10 percent or more this year, which could stall recent years' appreciation in farmland values. In September, Central Illinois cash prices for soybeans and corn were, respectively, 23 and 31 percent lower than a year earlier. U.S. Department of Agriculture projections call for further declines. Hog prices have fallen by 40 percent over the same period. Farmers in several states also face lower crop yields, reduced demand from Asia, and declining government payments.

CHART 1

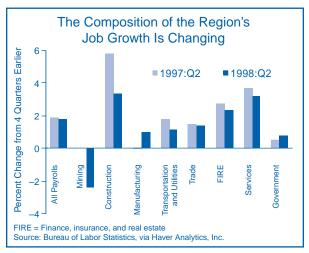


CHART 2



Regional Update: Banking

On an aggregate basis, the Region's insured banks and thrifts continue to report favorable operating performance; the traditional benchmarks for capital, earnings, and asset quality remain strong (see Chart 2). Total leverage capital remained at 8 percent of average assets in the second quarter, return on assets edged up to 1.25 percent, and overall asset quality remained good.

Behind these aggregate numbers, however, a few of the Region's institutions continue to experience problems with asset quality, earnings, or both:

- Nearly 200 banks and thrifts in the Region (slightly over 9 percent) reported elevated delinquency levels of 5 percent or higher at midyear, marginally higher than a year earlier. Concern over these elevated rates is somewhat moderated by generally strong capital ratios reported by many of the affected institutions.
- Sixty-seven institutions (roughly 3 percent) operated on an unprofitable basis in the second quarter, about the same as in mid-1997. Thirty-four are newly chartered (operating less than five years), two are specialized credit card banks, and the rest are institutions operating in both metropolitan and rural areas throughout the Region.

This Region was not immune to the trend toward mergers and consolidation in the industry (see *In Focus* articles). As of June 30, there were 2,101 banks and thrifts in the Region, 46 fewer than at the start of the year and 111 fewer than at mid-1997. However, assets are expanding even as the number of institutions dwindles. Over the first six months of this year, for example, total assets increased by \$39 billion, to \$961 billion.

Household Sector's Spending and Debt Behavior Affects Credit and Interest-Rate Risk Profiles of Insured Institutions in the Region

Are Households Heading into Financial Trouble?

Households have spent freely in the past year, widening the gap between spending and income growth (see Chart 3). To finance this gap, they have relied on debt restructuring, the assumption of more debt, and appreciating market value of real estate and other assets. Low unemployment, healthy income growth, favorable financing terms, and buoyant consumer confidence are supporting factors.

The changes in households' balance sheets and financing patterns have affected the loan portfolios and risk profiles of the Region's banks and thrifts. Looking ahead, lenders should consider that the economic and financial market conditions that drove households' recent behavior may have limited upside potential and greater downside risks.

Robust Consumer Spending and Home Purchases: Households' inflation-adjusted spending for goods and services rose rapidly in the first half of 1998, by 4.2 percent in the first quarter and 5.2 percent in the second quarter. These rates represent a noticeable acceleration from 1997's already healthy 3.7 percent pace, as shown in Chart 3.

Meanwhile, sales of both new and existing singlefamily homes in the Midwest posted record highs in the first half of the year (see Chart 4). Sustained strong

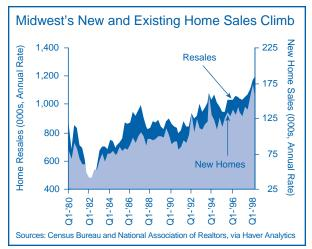
demand triggered almost an 8 percent rise in the median resale price of Midwestern homes over the past year. In turn, this increase contributed to the expanding net worth of households. Home purchases typically trigger higher household spending for furnishings in subsequent months, so (in the absence of a recession) consumption outlays may continue rising for some time.

Factors behind Robust Spending: A number of conditions spurred household spending and home purchases in recent quarters. Among these conditions are high and rising levels of consumer confidence about the current economic situation (see darker line in Chart 5, next page) and the sense that "good deals" are available—on items ranging from computers to vehicles to travel in Asia. In turn, consumer confidence in the Region reflects that households are experiencing

- the lowest unemployment rate in decades;
- accelerating wage gains—the largest since 1991 and roughly 3 percent growth in inflation-adjusted, after-tax income; and
- rising net worth associated with appreciation in stock market valuations and home resale prices.

However, only by assuming more debt and restructuring existing debt have households been able to sustain spending growth in excess of income gains. As a result,

CHART 4



Chicago Regional Outlook

CHART 3

liabilities per household averaged near \$74,500 at mid-1998. This debt load compares with an average of \$60,300 per household four years earlier and \$54,600 at the end of the last recession. In addition, debt growth accelerated in the past five quarters despite the fact that income growth slowed over the same period. Consequently, households' liabilities relative to disposable income have risen sharply (see lower line in Chart 6).

These conditions raise questions about how well households are managing their finances and debt loads, not only during these prosperous times but also with an eye to the future. The growing gap between consumers' extremely positive evaluation of present conditions and their expectation of future conditions, illustrated in Chart 5, may be a warning sign that the current pace of spending and borrowing is exceeding a sustainable level.

Households' Debt-Repayment Ability: Households have used various means to assume more debt relative to income in the past few years without boosting their monthly debt servicing payments (see Chart 6). In some cases, extending the maturity of debt allows households to qualify for a credit line or to manage the monthly repayments. An increasing number of households lease vehicles rather than buying them, thus avoiding debt financing.

Debt burdens also have been eased by low and falling interest rates and a flattening yield curve. This combination helps households reduce the payment burden associated with a given amount of debt and triggers substantial debt restructuring. As households free up income from debt payments, their discretionary spend-

CHART 5



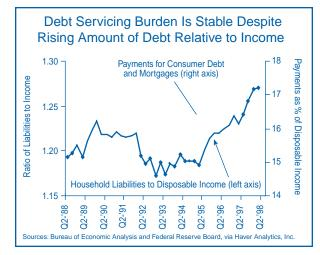
ing power increases. Characteristics of households' debt restructuring include

- a shift away from traditional consumer installment credit (including credit cards and auto loans);
- a surge in refinancing of mortgages, sometimes generating "cash-out" funds used to finance current spending;
- a dramatic shift from variable-rate to fixed-rate mortgages; and
- substantial use of home equity loans (HELs) for debt consolidation purposes (accounting for about 35 percent of HELs extended in 1996).

Although these actions are helping households manage their current debt payment burdens, there has been no reduction in bankruptcy filings. In four of the Region's states, filings increased by 5 to 10 percent in the first half of 1998. **Illinois** had the smallest increase: 2.6 percent. A related short-term concern is that pending federal legislation to tighten the bankruptcy codes could spur a flurry of filings in anticipation of the new law.

Further Improvement in Households' Financial Flexibility Is Questionable: Looking ahead, additional reductions in repayment burdens may be difficult to achieve. Significant reductions in debt payments arising from a further flattening of the yield curve or substantial decline in long-term interest rates are unlikely as long as the expansion continues and world financial markets avoid total chaos. Moreover, lenders' willing-

CHART 6



Chicago Regional Outlook

ness to lengthen loan maturities in order to make a given amount of debt more serviceable may be approaching an upper limit. Thus, the advantageous conditions and debt management actions discussed above may not be sustainable.

Heightened stock market volatility and falling prices also cast a shadow on households' financial health. The slump in U.S. stock price indices since mid-July has already trimmed away about one-quarter of households' equity appreciation since 1994. A sustained slump could deflate consumer confidence, significantly curtailing households' willingness to assume more debt or maintain current levels of discretionary spending. Uncertainty generated by economic and political conditions at home and abroad could further dampen consumer confidence. The fact that about half of households now own corporate stocks—either directly or through retirement plan accounts—may magnify any negative repercussions from stock market gyrations or declines.

Should consumers sharply curb their spending, the retrenchment likely would be concentrated among bigticket, discretionary purchases. Such cutbacks would be felt quickly by the Region's producers of vehicles, appliances, and furniture, for example, along with their supplier industries. In turn, slower growth in workers' earnings could weaken their ability to service their current debt and cause them to draw more heavily on unused credit lines.

Overall conditions in the household sector may be viewed positively. However, there may not be much room for improvement in households' ability to repay debt, and even their current repayment ability is vulnerable to shifting economic and financial market conditions.

Consumer Behavior Affects Banks' and Thrifts' Risk Profiles

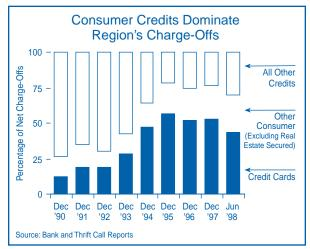
Households' recent behavior has affected bank and thrift portfolios throughout the Region. Some lenders are facing credit quality issues in their consumer loan portfolios, while others may be more affected by changes in their interest rate risk profile.

In the past year, institutions in the Region increased the number of loans secured by residential real estate—that is, one- to four-family mortgages and home equity loans—by nearly 8 percent. Such loans now make up about 35.5 percent of total loans and leases in the Region, up a percentage point from mid-1997. Loans to individuals not secured by real estate, which account for another 14.5 percent, declined slightly in the past year, when the credit card component fell by nearly 19 percent. Of concern is the fact that, despite recent shrinkage, consumer credits not secured by real estate account for nearly 70 percent of net charge-offs in the Region (see Chart 7).

Credit Quality of Some Portfolios Is a Concern: Credit quality concerns are most evident in charge card portfolios. High charge-off levels and past-due rates on credit card portfolios have moderated in recent months but remain high at 4.89 percent and 3.89 percent, respectively. Outstanding credit card balances totaled \$19.7 billion in the Region on June 30, 1998, and unfunded credit card lines are slightly over \$149 billion. Reported efforts to strengthen underwriting standards have not yet fully offset the effects of high personal bankruptcy rates and past aggressive underwriting. While the Region's volume of credit card loans has declined, this trend may not continue: Credit card solicitations nationally jumped by roughly 30 percent—to over 3.1 billion—in the past year.

From a credit quality perspective, another area to watch in this Region is home equity lending. Consumers have taken advantage of the favorable rates and tax advantages offered in this type of borrowing: Outstanding home equity lines of credit in the Region have grown over 25 percent over the past 18 months and now total \$27.1 billion. These traditionally small loan portfolios have increased at over a 20 percent annual rate in 534





institutions. In addition, banks' and thrifts' exposure in the form of unused home equity lines amounts to \$24.9 billion.

The present level of home equity loan delinquencies is low (1.25 percent), but problems in credit card portfolios may migrate into this sector. For example:

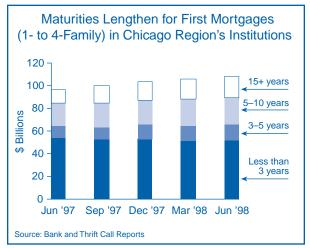
- Ten percent of respondents eased their standards for home equity lending over the past six months, according to the Federal Reserve Board's latest *Senior Loan Officer Opinion Survey.*
- In a recent speech, the acting Comptroller of the Currency cited an easing of underwriting standards in home equity lending and lines of credit, according to the Office of the Comptroller of the Currency's upcoming *1998 Survey of Credit Underwriting Practices.*
- Fifteen percent of institutions surveyed in the Region are not verifying borrowers' ability to repay on home equity lines of credit, according to the Federal Deposit Insurance Corporation's *Report of Underwriting Practices* for the second quarter.

Finally, pricing and underwriting standards in direct and indirect auto loan portfolios are becoming more aggressive, which may adversely affect the credit quality of the \$24.7 billion in domestic lease paper held by the Region's institutions.

In response to the reported slippage in underwriting practices and concerns about home equity portfolios, financial institutions may need to continue monitoring loan policies, especially with respect to loan amortization programs, the sufficiency of collateral, and internal controls.

Focus on Mortgage Lending May Increase Interest Rate Risk: Changes in household sector spending and borrowing patterns also may affect the interest rate risk of insured institutions. Fueled by a flattened Treasury yield curve, consumers have made a dramatic shift to fixed-rate mortgages. Nationally, 86 percent of all mort-

CHART 8



gages closed in the first half of this year were fixed rate, compared with 56 percent three years earlier. While customers are locking in long-term mortgages at low rates, banks face the task of maintaining liquidity and adequate rate sensitivity.

Increased lending secured by liens on one- to fourfamily residences (i.e., first mortgages, second mortgages, home equity lines, and related credits) and investments in mortgage-backed securities have changed the loan and securities mix at many insured institutions. In fact, almost 64 percent of the Region's banks now hold over 25 percent of their assets in mortgage products, up from 55 percent at year-end 1990. For all insured institutions in the Region, the past year's growth in one- to four-family first mortgages has been concentrated in the 3- to 30-year tranche (see Chart 8). In particular, maturities of 15 years and longer increased by over 61 percent.

The consequent longer maturity of real estate portfolios may increase institutions' need to monitor and adjust the interest rate sensitivity of their portfolios, and some lenders who face an increasing number of prepayments may not be able to maintain yield without incurring inappropriate risks in the current interest rate environment.

The Chicago Region Staff

Subscription Form					
To obtain a subscription to the FD	IC Regional Outlook , please	e print or type the following	ng information:		
Institution Name					
Contact Person					
Telephone					
Street Address					
City, State, Zip Code					
Please fax or mail this order form to:	FDIC Public Informa 801 17th Street, N.W Washington, D.C. 20 Fax Number (202) 4	V., Room 100)434			
Please indicate below each Region's issu	e you wish to receive:				
Atlanta Dallas New York	Kansas City	Memphis			
EDIC ederal Deposit Insurance Corporation <u>Jashington, DC 20429-9990</u> FFICIAL BUSINESS ENALTY FOR PRIVATE USE, \$300			BULK RATE MAIL Postage & Fees Paid FDIC Permit No. G-		