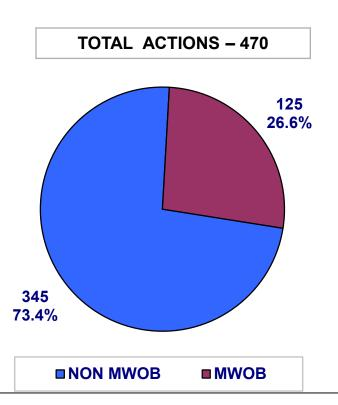
January 1 – September 30, 2023

MWOB PARTICIPATION (DOLLARS IN MILLIONS)



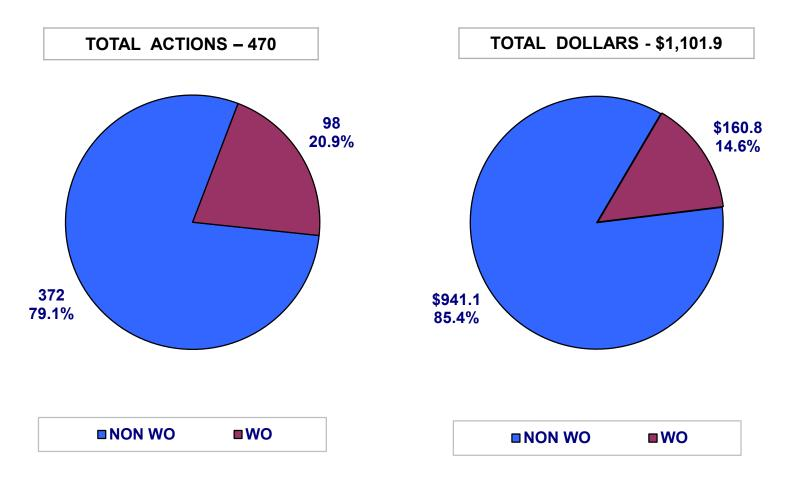
27 (or 5.8%) of the actions in 2023 YTD were awarded to businesses classified as both minority-owned and women-owned



\$10.1 (or 0.9%) of the dollars in 2023 YTD were awarded to businesses classified as both minority-owned <u>and</u> women-owned

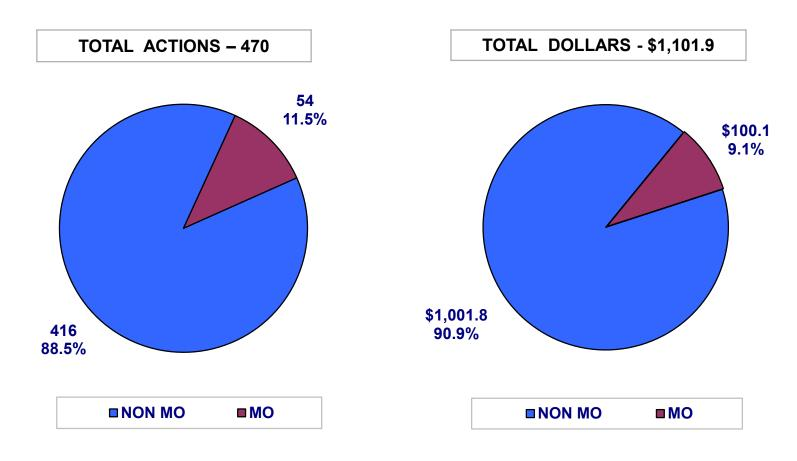
January 1 – September 30, 2023

WOMEN OWNED (WO) PARTICIPATION (DOLLARS IN MILLIONS)



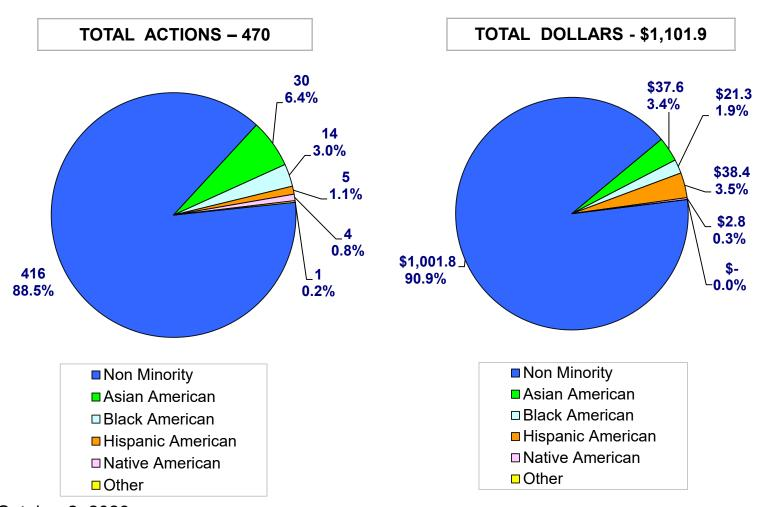
January 1 – September 30, 2023

MINORITY OWNED (MO) PARTICIPATION (DOLLARS IN MILLIONS)



January 1 – September 30, 2023

MINORITY OWNED PARTICIPATION BY ETHNICITY (DOLLARS IN MILLIONS)



FDIC Contracting Payments					
Year-to-Date Through September 2023					
Total	\$	470.1			
Total		100.0%			
MWOB	\$	117.0			
MWOB		24.9%			
Minority Owned (MO)	\$	56.4			
Minority Owned (MO)		12.0%			
Women Owned (WO)	\$	79.6			
Women Owned (WO)		16.9%			
Overlap (Both MO & WO)	\$	19.0			
Overlap (Both MO & WO)		4.0%			
Asian American	\$	30.3			
Asian American		6.5%			
Black American	\$	12.9			
Black American		2.7%			
Hispanic American	\$	10.2			
Hispanic American		2.2%			
Native American	\$	2.6			
Native American		0.5%			
Other	\$	0.4			
Other		0.1%			
MWOB = MO, or WO, or both	1 MO & V	VO			
Dollars are in millions					
EDIC Controlling Doumonts re	nrocont	the tetal			
FDIC Contracting Payments re	•				
dollar amount of contract and	d task or	aer			

payments made during the stated period.

MWOB CONTRACTING 2023 THRU SEPTEMBER **Descriptions of Services** Number of Awards Total Dollar Value Division MWOB STATUS Ethnicity Contractor Accounting Support Services, Receivership MIR. MITCHELL & COMPANY, LLP Assistance Services 4 \$66.653.000 DRR WO 2 \$54.798.348 MSOL INC Information Technology Application Services DIT WΩ Janitorial Services Hispanic American Owned MAKRO SERVICES INC 1 \$31,500,000 DOA MO SYNERGY BUSINESS INNOVATION & SOLUTIONS Information Technology Application Services 1 \$25.569.244 DIT MO Owned GLOBAL RESOURCE SOLUTIONS INC. #N/A 1 \$17.525.805 DOA MO Black American Owned FCN INC Software/Software Maintenance 36 WO \$14.914.164 DIT CITIZANT INC Strategy and Business Solutions Support 1 \$5.101.542 MO/WO Hispanic American Owned NEW TECH SOLUTIONS, INC. Hardware 6 \$4,856,967 DIT MO Owned Furniture, Fixtures & Equipment ORE FINANCIAL SERVICES LLC Inventory/Auction Services 4 \$4.379.066 DRR WO Furniture, Fixtures & Equipment WORLEY AUCTIONEERS AND APPRAISERS, INC. Inventory/Auction Services 5 \$4,317,687 DRR WO DEVAL . LLC Consolidated Loan Servicing 1 \$2,200,000 DRR WO Hispanic American Owned Asian-Pacific American Owned BOUTCHANTHARAJ CORPORATION Resolution Physical Security Services 3 \$2.084.800 DRR MO IT HUB INC. Cloud Cost Governance 1 \$1,584,578 DIT MO/WO PYRAMID SYSTEMS, INC. Information Technology Application Services 1 \$1,500,000 DIT MO/WO Asian-Pacific American Owned AITHERAS LLC Legal Hold Solution \$1,498,355 DIT MO Black American Owned 1 Native American Owned REON INC. Facilities-Main Building Motor 1 \$1.319.440 DOA MO SYSTEMS INTEGRATION, INC. Consolidated Contact Center Services 5 DIT Owned \$1,273,486 MO MURCOR INC Residential Real Estate Valuation Services 1 \$1,140,000 DRR MO Black American Owned Software Maintenance DIT WO DYNAMIC SYSTEMS INC 1 \$1.092.082 THE BUILDING PEOPLE LLC Predicitive Maintenance & Life Cycle Modeling DOA 1 \$991.000 MO Hispanic American Owned FIRST FINANCIAL NETWORK INC Marketing and Support Services 1 \$937,140 DRR WO ADVANCED COMPUTER CONCEPTS, INC. Hardware 3 \$891.336 DIT WO RAVENTEK SOLUTION PARTNERS, LLC Software 2 \$838.807 DIT МО Native American Owned DRR GLOBAL CONSULTING SERVICES OF MARYLAND Resolution Physical Security Services 4 \$833,700 MO/WO Black American Owned AFFIGENT, LLC Software Maintenance 1 \$690,038 DIT MO Native American Owned SOFTWARE INFORMATION RESOURCE CORP. Software/Software Maintenance 10 \$421,308 DIT MO/WO Owned DIT M2 TECHNOLOGY, INC. Software Maintenance 1 \$395,185 MO Hispanic American Owned INTERIOR RESOURCE GROUP INC Furniture 1 \$359,472 DOA MO Hispanic American Owned Software GMC TEK LLC \$255,960 DIT MO/WO Asian-Pacific American Owned PROVEN MANAGEMENT LLC National Moving and Relocation Services 6 DOA MO/WO Black American Owned \$242,068 SUPERIOR MOVING SERVICE INC National Moving and Relocation Services 6 DOA \$155,028 WO

(Continued on next page)

MWOB CONTRACTING 2023 THROUGH SEPTEMBER (Continued from previous page Contractor **Descriptions of Services** Number of Awards Total Dollar Value Division MWOB STATUS Ethnicity TRANSOURCE SERVICES CORP \$153,276 DIT Asian-Pacific American Owned 2 WO Hardware ORI M. MCMASTER, LLC **Examiner Instructor** 1 \$99,000 CU WO KATHY NAVARRO Retired Examiner Instructor \$71,000 CU WO FEDWRITERS, INC. DIR **Editing Services** \$50,001 МО Asian-Pacific American Owned 1 STERLING COMPUTERS CORPORATION Software 1 \$43,455 DIT WO FORCEBRAIN.COM INC. Software \$39,084 DIT MO/WO Asian-Pacific American Owned IVY PLANNING GROUP LLC Diversity & Inclusion Consultation Services 1 \$24,533 MWI MO/WO Black American Owned DIVERSIFIED DISTRIBUTORS INTERNATIONAL, DIT Other than one of the preceding Software Maintenance 1 \$19,623 MO/WO Software PANAMERICA COMPUTERS, INC. DIT WO Hispanic American Owned 1 \$9,269 BIALEK CORPORATION OF MARYLAND Furniture \$7,783 DOA WO CAROL PHILP INC Promotional Items 1 MWI WO \$1,127 42 MWOB Contractors 125 \$250,837,757

2023 Through September

MWOB Percentages (Awards and Contractors)

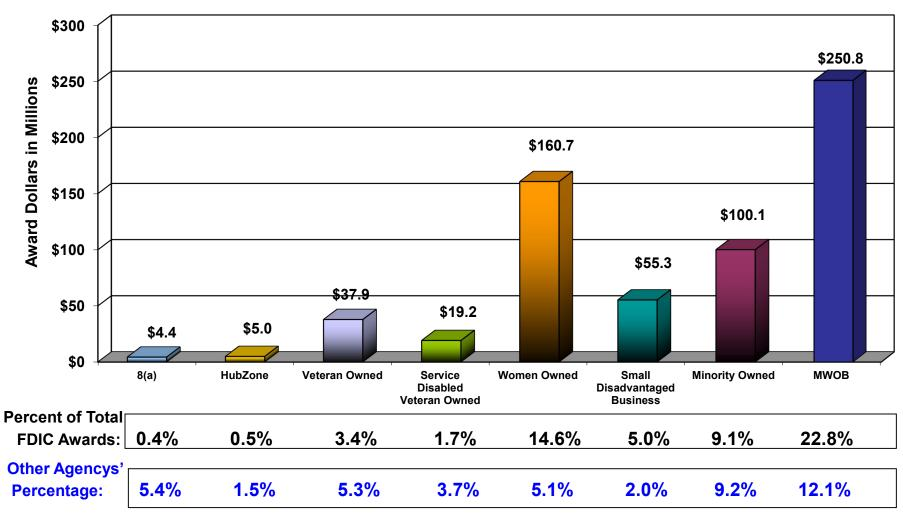
DATA ON NUMBER OF AWARDS AND NUMBER OF CONTRACTORS	2023 Through September			
Total Active Awards (As of last date of reporting period)	1,043			
Total MWOB Active Awards	289			
	27.71%			
Total Active Contractors (As of last date of reporting period)	445			
MWOB Active Contractors	104			
	23.37%			
Total Contractors Receiving Awards	196			
MWOB Contractors Receiving Awards	42			
	21.43%			
Total Number of Awards	470			
Total Number of MWOB Awards	125			
	26.60%			

MWOB Dollars by Division

Division	Dollars	Percentage
DIT	\$115,280,444	46.0%
DRR	\$82,713,356	33.0%
DOA	\$52,598,296	21.0%
CU	\$170,000	.1%
DIR	\$50,001	.0%
MWI	\$25,660	.0%
TOTAL	\$250,837,757	100.0%

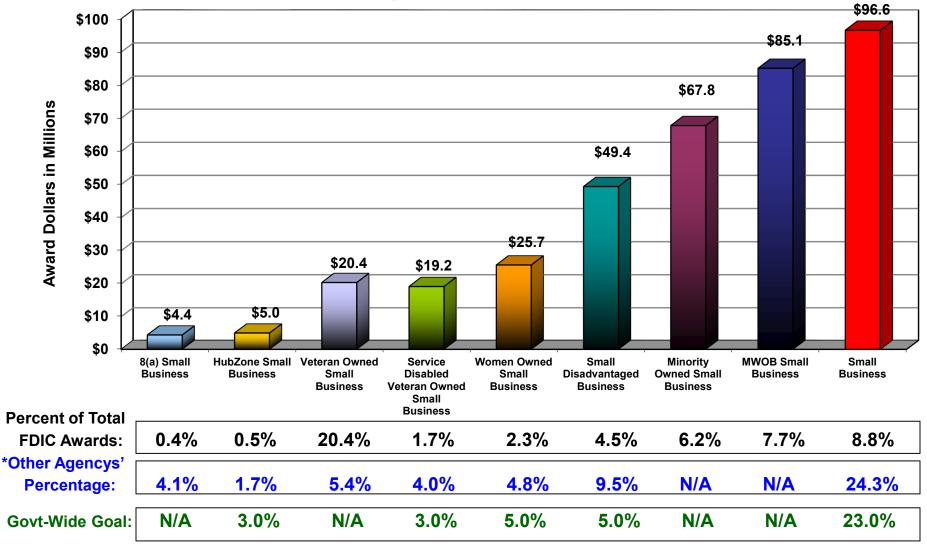
SOLI	CITATION I	NFORMATIO	N			
(20	23 THRU S	SEPTEMBER)				
Total number of awards (excluding task orders)	214					
Total number of solicitations which resulted in the awards	191					
Total number of solicitations that involved competition	135					
Total number of solicitations that were non-competitive	59					
Total number of GSA Multiple-Award contract solicitations	0					
	Solicited	Percentage of Businesses Solicited	Submitted Proposals	Percentage of Businesses Solicited that Submitted Proposals	Received Awards	Percentage of Businesses Solicited that Received Awards
All Businesses	1077	-	455	42.2%	214	19.9%
Minority or Women Owned Business (MWOB)	587	54.5%	245	22.7%	83	7.7%
Non MWOB	490	45.5%	210	19.5%	131	12.2%
Women Owned	467	43.4%	191	17.7%	66	6.1%
Minority Owned	293	27.2%	119	11.0%	35	3.2%
Asian-Pacific American Owned	48	4.5%	14	1.3%	5	0.5%
Subcontintent Asian American Owned	141	13.1%	70	6.5%	17	1.6%
Black American Owned	58	5.4%	14	1.3%	2	0.2%
Hispanic American Owned	32	3.0%	13	1.2%	6	0.6%
Native American Owned	10	0.9%	5	0.5%	3	0.3%
Other than one of the preceding	4	0.4%	3	0.3%	2	0.2%
Small Disadvantaged Business (SDB)	184	17.1%	82	7.6%	24	2.2%
Veteran Owned	75	7.0%	24	2.2%	8	0.7%
Service Disabled Veteran Owned Business (SDVOB)	49	4.5%	11	1.0%	4	0.4%
		<u> </u>				

FDIC Total Awards by Socio Economic Categories January 1 – September 30, 2023



^{*} Source is USASpending.gov for FY 2016. Percentages were based on a total amount derived from the selection of FY2016, Contracts, and all Contractor Types.

FDIC Small Business Awards by Socio Economic Categories January 1 - September 30, 2023



N/A = Not Available

In determining what constitutes a small business, among other things, the definition will vary to reflect industry differences, such as size standards. Small Businesses must meet the size standard established for a contract, which are based on North American Industrial Classification System (NAICS) codes.